COVID-19 WEEKLY BULLETIN 28 May – 3 June 2020

SERVING A CHANGING SCOTLAND





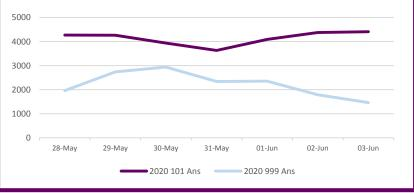
No figures should be considered as Official Police Statistics. These may not yet have been verified or validated.

OFFICIAL

Service Centre Demand

Service Centre Demand

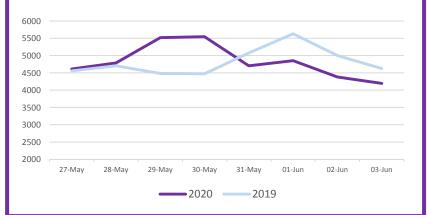
The volume of 101 calls answered has remained relatively static. The volume of 999 calls surged over the 28 and 29 May, which are now the two highest daily volumes of 2020.



Incident Demand

Incident Demand

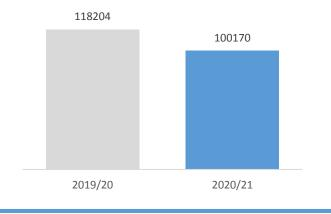
Incident volume this week shows similar levels compared to the same time last year. Although volume is similar to 2019, incident volume on the 28 and 29 May were the two highest daily volumes of 2020.



Crime Levels

Crime Volume (19 March – Present compared to Previous Year)

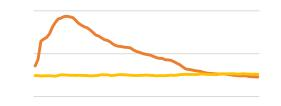
Crime has continued to trend at levels lower than the seasonal average, and total volume year to date is still considerably lower than last year. Total 'Year to Date' volume is displayed below, further data is available in the Crime slide.



Staff Absence and Welfare

<u>Absences</u>

Absences are now trending lower when compared to 2019.



____2020 ____2019

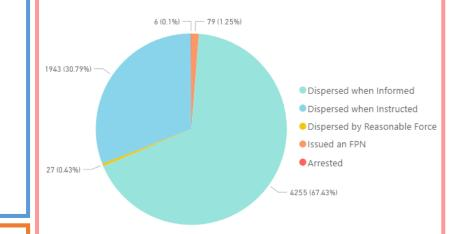
Staff COVID Screening

Testing of key workers for COVID-19 continues and the number of tests arranged for Police Scotland employees is broken down later in this report.

Coronavirus Legislation

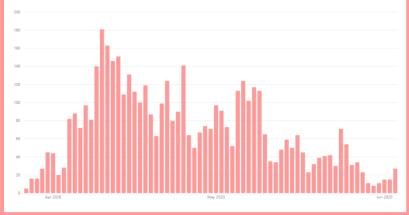
Co-operation with new Coronavirus Legislation

The below chart is indicative of the co-operation levels experienced by Police over the last 7 days. The majority of interactions between Police and the public continue to be resolved without enforcement.

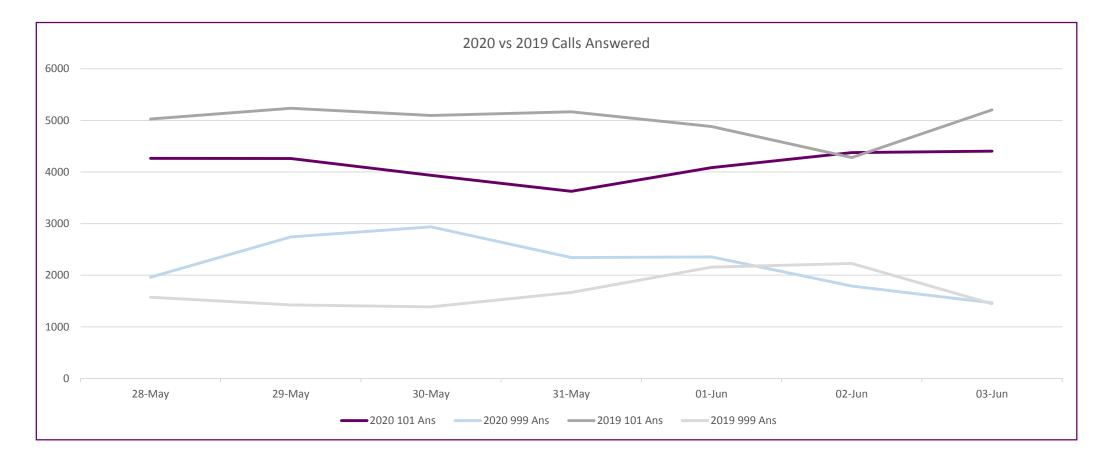


Total Number of Interactions Relating to Coronavirus Legislation

The below chart is indicative of the total number of FPNs issued and charges libelled since the introduction of the new legislation.



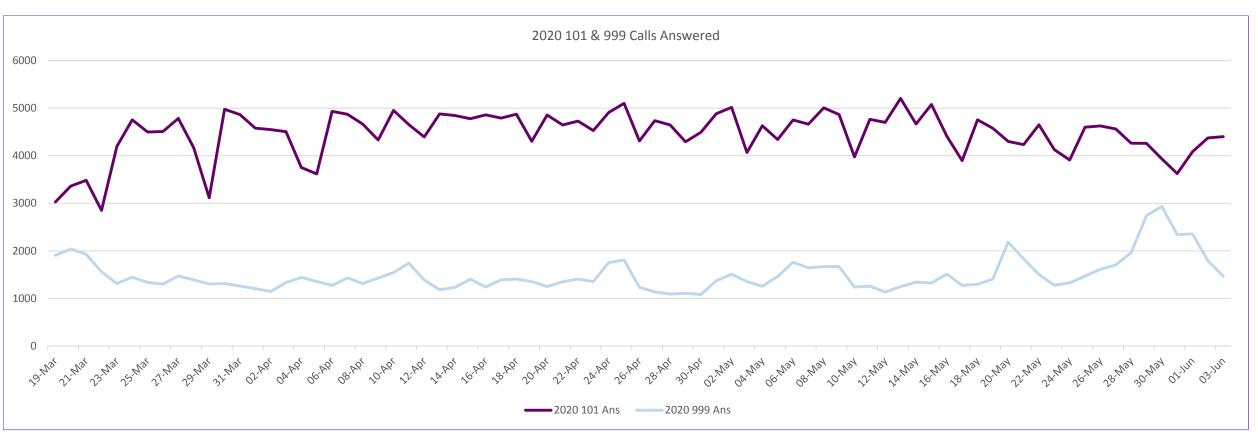




| | 28-May | 29-May | 30-May | 31-May | 01-Jun | 02-Jun | 03-Jun | Total |
|--------------|--------|--------|--------|--------|--------|--------|--------|-------|
| 2020 101 Ans | 4264 | 4260 | 3935 | 3626 | 4086 | 4376 | 4403 | 28950 |
| 2020 999 Ans | 1961 | 2741 | 2936 | 2342 | 2356 | 1791 | 1465 | 15592 |
| 2019 101 Ans | 5026 | 5236 | 5096 | 5167 | 4880 | 4281 | 5203 | 34889 |
| 2019 999 Ans | 1573 | 1424 | 1387 | 1667 | 2155 | 2227 | 1445 | 11878 |

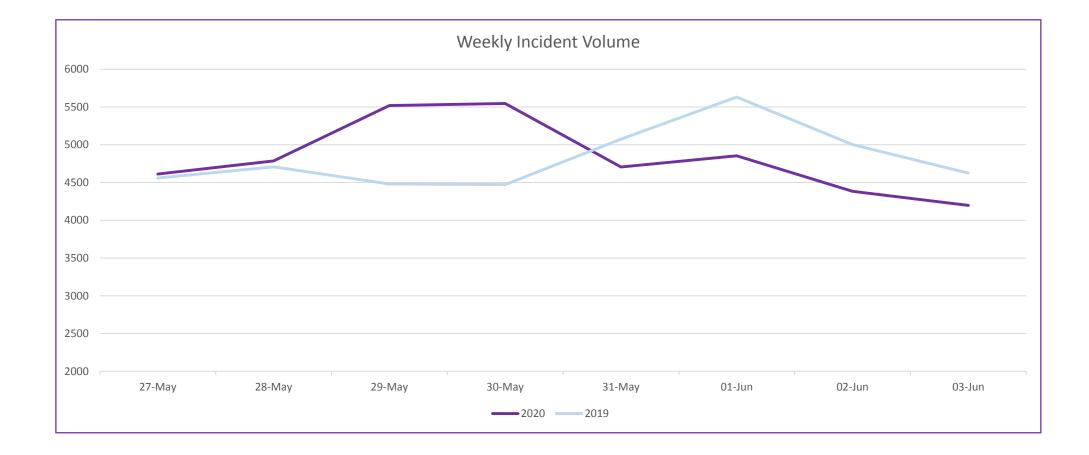


Cumulative Service Centre Demand (19 March – 3 June 2020)



| | | _ | | | | | | | | | | | | | | | | | | | | | | | | | | | | | |
|--------------|--------|--------|--------|--------|--------|--------|--------|--------|--------|--------|--------|--------|--------|--------|--------|--------|--------|--------|--------|--------|--------|--------|--------|--------|--------|--------|--------|--------|--------|--------|--------|
| Total | Total | | | | | | | | | | | | | | | | Ma | rch | 19-Mar | 20-Mar | 21-Mar | 22-Mar | 23-Mar | 24-Mar | 25-Mar | 26-Mar | 27-Mar | 28-Mar | 29-Mar | 30-Mar | 31-Mar |
| 2020 101 Ans | 343239 |) | | | | | | | | | | | | | | | 2020 1 | 01 Ans | 3029 | 3362 | 3484 | 2852 | 4196 | 4755 | 4499 | 4510 | 4784 | 4169 | 3115 | 4977 | 4866 |
| 2020 999 Ans | 115125 | ; | | | | | | | | | | | | | | | 2020 9 | 99 Ans | 1904 | 2038 | 1929 | 1558 | 1311 | 1447 | 1336 | 1299 | 1471 | 1391 | 1302 | 1314 | 1259 |
| April | 01-Apr | 02-Apr | 03-Apr | 04-Apr | 05-Apr | 06-Apr | 07-Apr | 08-Apr | 09-Apr | 10-Apr | 11-Apr | 12-Apr | 13-Apr | 14-Apr | 15-Apr | 16-Apr | 17-Apr | 18-Apr | 19-Apr | 20-Apr | 21-Apr | 22-Apr | 23-Apr | 24-Apr | 25-Apr | 26-Apr | 27-Apr | 28-Apr | 29-Apr | 30-Apr | |
| 2020 101 Ans | 4579 | 4550 | 4506 | 3753 | 3618 | 4935 | 4873 | 4663 | 4332 | 4954 | 4654 | 4394 | 4881 | 4846 | 4780 | 4861 | 4793 | 4874 | 4303 | 4856 | 4647 | 4728 | 4530 | 4910 | 5101 | 4311 | 4739 | 4647 | 4295 | 4494 | |
| 2020 999 Ans | 1204 | 1145 | 1333 | 1440 | 1355 | 1272 | 1432 | 1312 | 1426 | 1545 | 1739 | 1386 | 1182 | 1232 | 1403 | 1238 | 1391 | 1406 | 1354 | 1248 | 1348 | 1408 | 1353 | 1752 | 1808 | 1231 | 1137 | 1090 | 1106 | 1082 | |
| May | 01-May | 02-May | 03-May | 04-May | 05-May | 06-May | 07-May | 08-May | 09-May | 10-May | 11-May | 12-May | 13-May | 14-May | 15-May | 16-May | 17-May | 18-May | 19-May | 20-May | 21-May | 22-May | 23-May | 24-May | 25-May | 26-May | 27-May | 28-May | 29-May | 30-May | 31-May |
| 2020 101 Ans | 4884 | 5017 | 4069 | 4630 | 4340 | 4751 | 4665 | 5008 | 4865 | 3974 | 4764 | 4701 | 5205 | 4668 | 5080 | 4412 | 3898 | 4754 | 4576 | 4302 | 4235 | 4652 | 4131 | 3911 | 4600 | 4629 | 4563 | 4264 | 4260 | 3935 | 3626 |
| 2020 999 Ans | 1369 | 1509 | 1353 | 1257 | 1461 | 1761 | 1644 | 1670 | 1666 | 1240 | 1257 | 1135 | 1244 | 1344 | 1322 | 1510 | 1271 | 1295 | 1407 | 2185 | 1831 | 1500 | 1278 | 1325 | 1467 | 1613 | 1702 | 1961 | 2741 | 2936 | 2342 |
| June | 01-Jun | 02-Jun | 03-Jun | | | | | | | | | | | | | | | | | | | | | | | | | | | | |
| 2020 101 Ans | 4086 | 4376 | 4403 | _ | | | | | | | | | | | | | | | | | | | | | | | | | | | |
| 2020 999 Ans | 2356 | 1791 | 1465 | | | | | | | | | | | | | | | | | | | | | | | | | | | | |

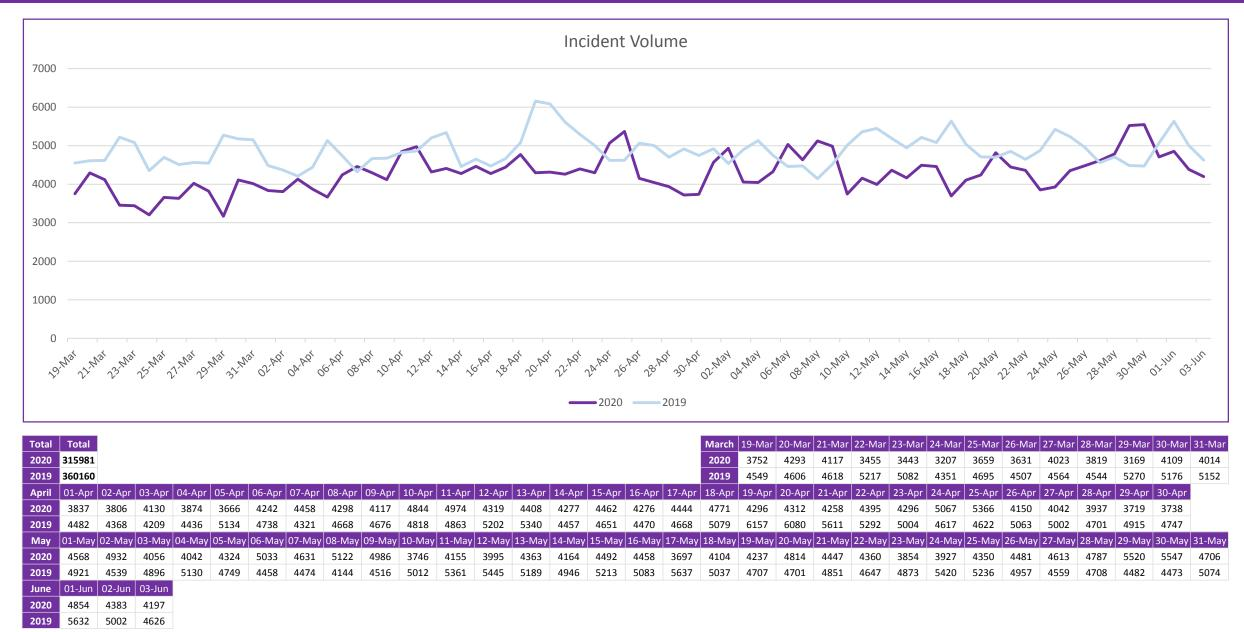




| | 28-May | 29-May | 30-May | 31-May | 01-Jun | 02-Jun | 03-Jun | Total |
|------|--------|--------|--------|--------|--------|--------|--------|-------|
| 2020 | 4568 | 4932 | 4056 | 4042 | 4324 | 5033 | 4631 | 31586 |
| 2019 | 4921 | 4539 | 4896 | 5130 | 4749 | 4458 | 4474 | 33167 |



Cumulative Incident Demand (19 March – 3 June 2020)

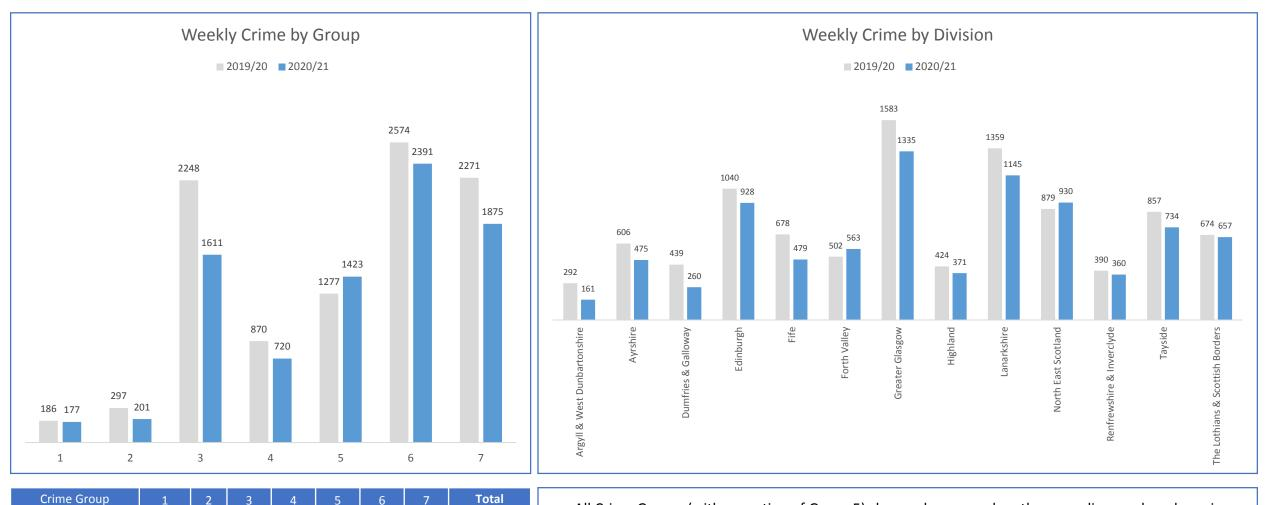


OFFICIAL



2019/20

2020/21



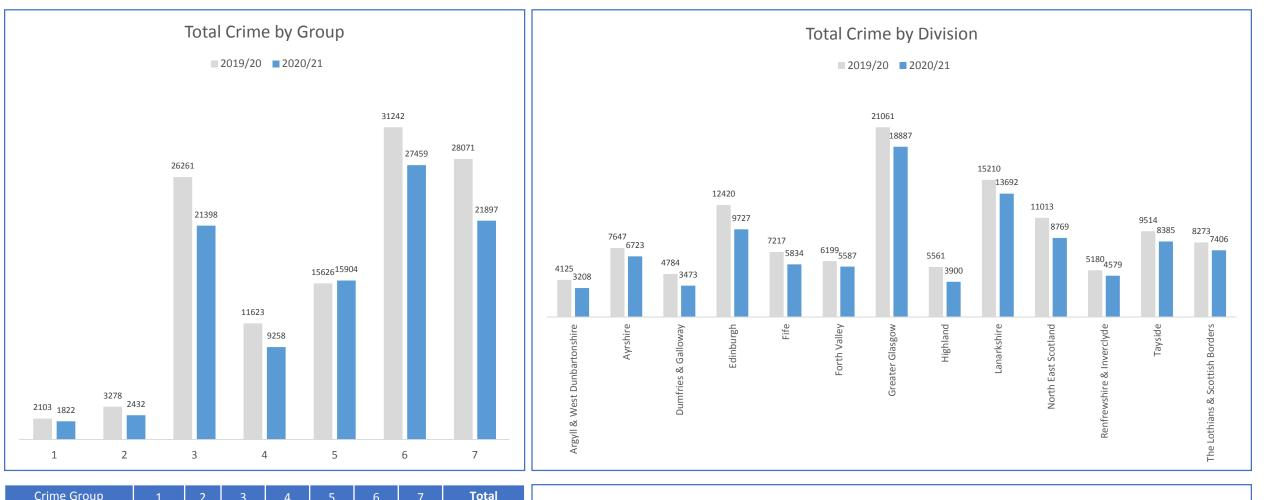
| All Crime Groups (with exception of Group 5) show a decrease when the preceding weeks volume is |
|---|
| compared to the same period in 2019. Group 5 crime types which have seen significant increase in volume |
| include 'Failing to Appear after Undertaking to Police' & 'Bail Offences'. |

Forth Valley & North East Scotland had higher volume of Crime this week when compared to last week.

More information regarding Crime Groups can be found via this link

2391 1875





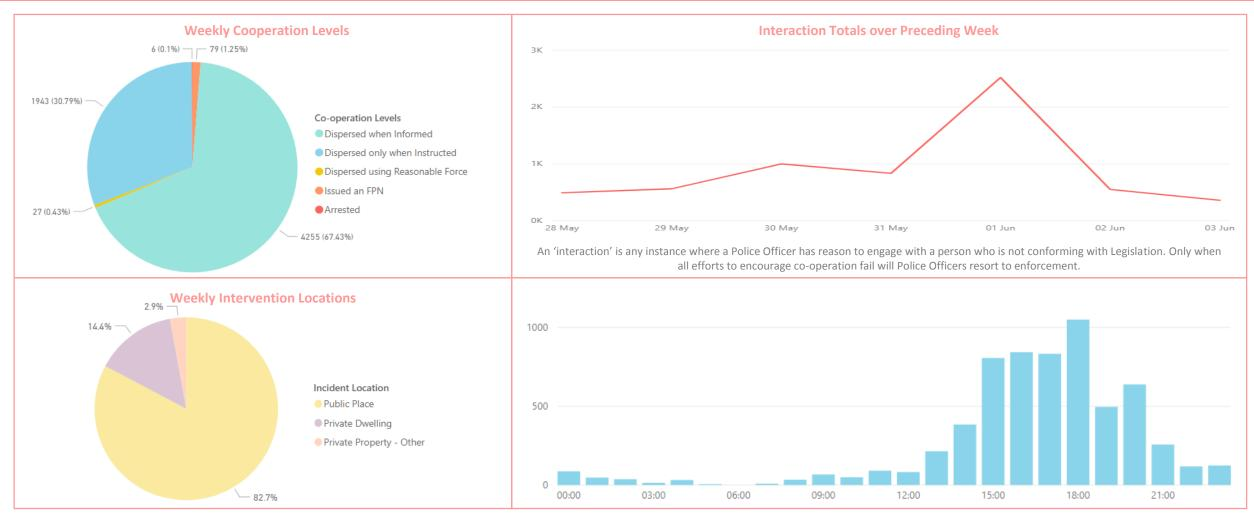
| Crime Group | 1 | 2 | 3 | 4 | 5 | 6 | 7 | Total |
|-------------|------|------|-------|-------|-------|-------|-------|--------|
| 2019/20 | 2103 | 3278 | 26261 | 11623 | 15626 | 31242 | 28071 | 118204 |
| 2020/21 | 1822 | 2432 | 21398 | 9258 | 15904 | 27459 | 21897 | 100170 |

All Crime Groups (with the exception of Group 5) show a decrease in volume when compared to the same period in 2019. Group 5 crime is slightly higher in volume and this is reflected in the weekly records. All Divisions show a decrease in volume when compared to the same time period in 2019.

More information regarding Crime Groups can be found via this link



Weekly Coronavirus Legislation Co-operation (28 May – 3 June 2020)

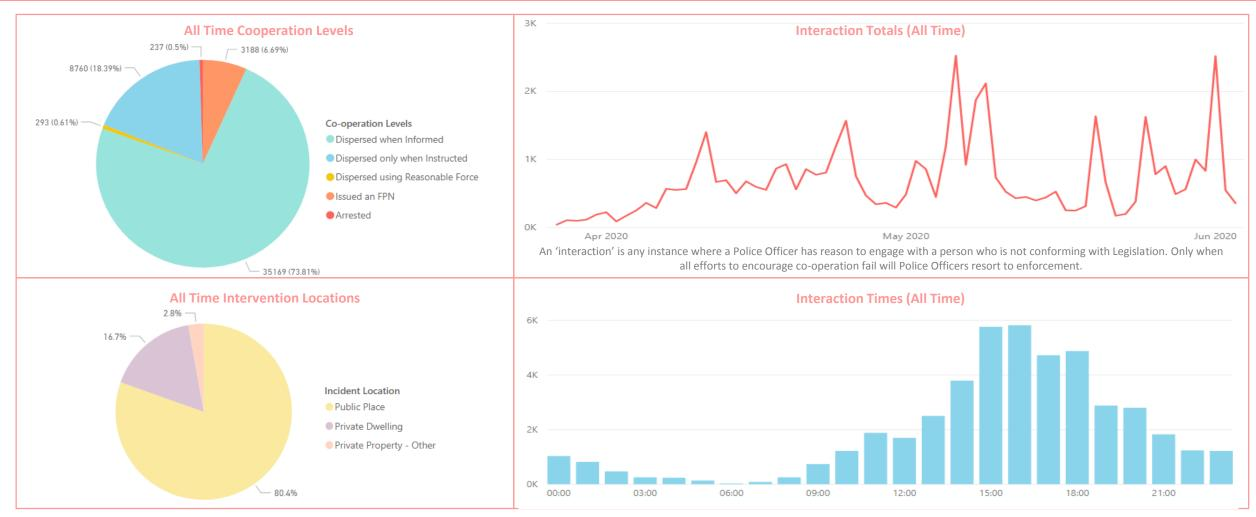


In response to the introduction of The Health Protection (Coronavirus) (Restrictions) (Scotland) Regulations 2020 and Coronavirus Act 2020, Police Scotland developed a 'Coronavirus Interventions' (CVI) recording system. This system allowed Police Scotland to begin gathering data in relation to the public co-operation levels with the new legislation. This system relies on Police Officers manually updating the system with the co-operation level when they encounter an individual in contravention of the new legislation. **Due to the manual input required to form this data set, the contents of this slide are indicative only. Actual figures will differ from those recorded on Crime Systems (please see slide)**

11), may be subject to change, and cannot be considered Official Police Statistics. They do provide an indication of the public co-operation levels across Scotland.



Coronavirus Legislation Co-operation (27 March – 3 June 2020)



In response to the introduction of The Health Protection (Coronavirus) (Restrictions) (Scotland) Regulations 2020 and Coronavirus Act 2020, Police Scotland developed a 'Coronavirus Interventions' (CVI) recording system. This system allowed Police Scotland to begin gathering data in relation to the public co-operation levels with the new legislation. This system relies on Police Officers manually updating the system with the co-operation level when they encounter an individual in contravention of the new legislation. **Due to the manual input required to form this data set, the contents of this slide are indicative only. Actual figures will differ from those recorded on Crime Systems (please see slide**)

11), may be subject to change, and cannot be considered Official Police Statistics. They do provide an indication of the public co-operation levels across Scotland.



4772

44

97

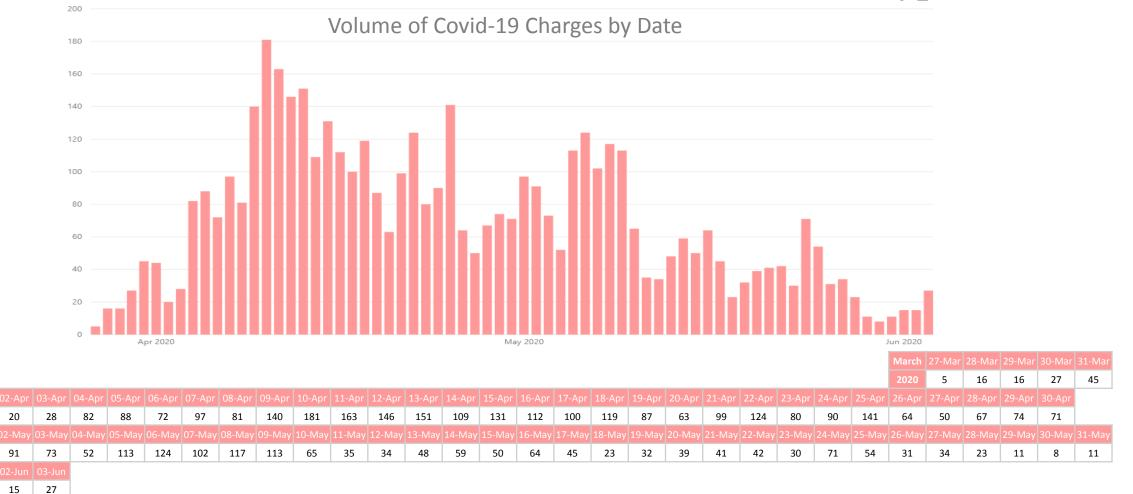
15

June

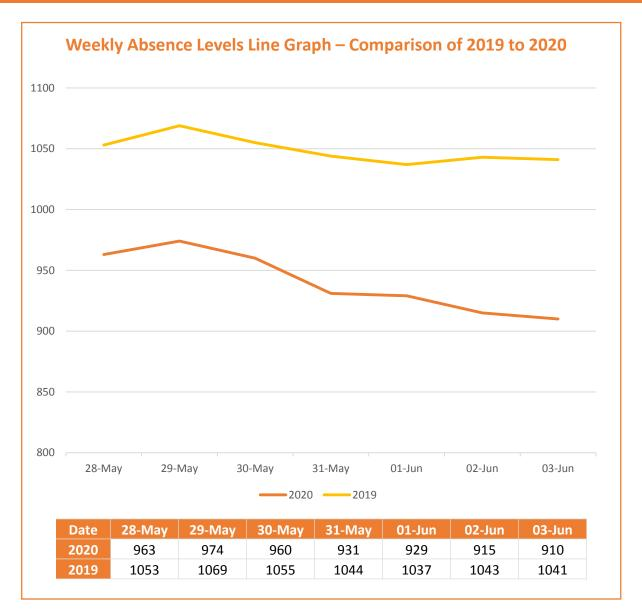
The following is a summary of all 'enforcement' action in relation to both The Health Protection (Coronavirus) (Restrictions) (Scotland) Regulations 2020 and Coronavirus Act 2020.

This includes all Fixed Penalty Notices issued and processed by Police Scotland. It also includes all occasions that a charge was libelled and recorded on Police Scotland's Crime Recording System against a person in relation to the aforementioned legislation. This is a true value of the volume of recorded 'enforcement' activity, but does not provide the granularity of the Coronavirus Intervention (CVI) recording system and does not capture the earlier phases of the '4 E's' approach.

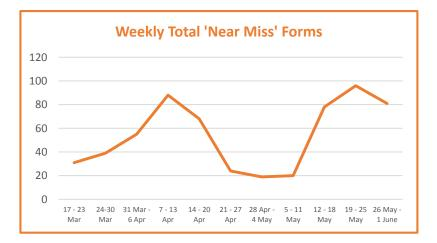
These values remain subject to change as offences are retrospectively added or amended and do not match the indicative 'enforcement' values from the CVI recording system.





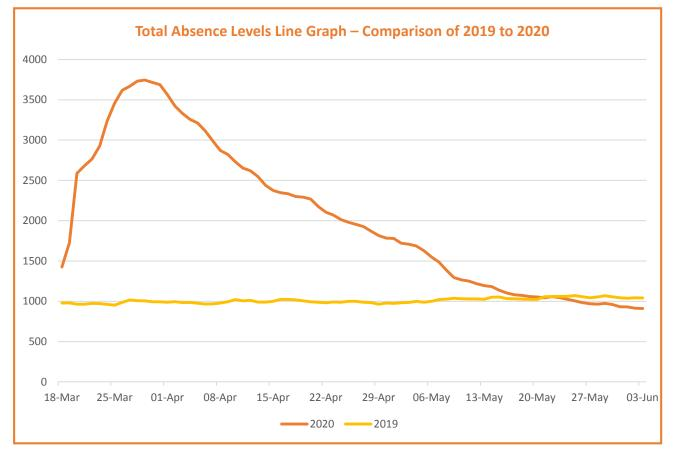


| | Police Scotlan | d Current Abse | nces |
|------------------------------|----------------|--|--|
| 3 rd June 2020 | No. | Change from same day previous week | Change from same day previous week (%) |
| COVID-19 | 114 | -44 | -28% |
| Total Absences | 910 | -60 | -6% |



'Near miss' forms in the context of the pandemic situation may be submitted for a variety of reasons i.e. when officers are potentially exposed to COVID-19 whilst not wearing PPE, where PPE malfunctions, or in any other instance an officer feels a risk to themselves in a specific occurrence relating to COVID-19.This can occur due to the reactive nature of Policing, as well as being influenced by training levels and supply of PPE. The number of forms have decreased over the last week.





| | Police Scotlan | d Testing Data | |
|--------|-----------------|-----------------|--------------|
| Totals | Tested Positive | Tested Negative | Inconclusive |
| 1466 | 200 | 1241 | 25 |

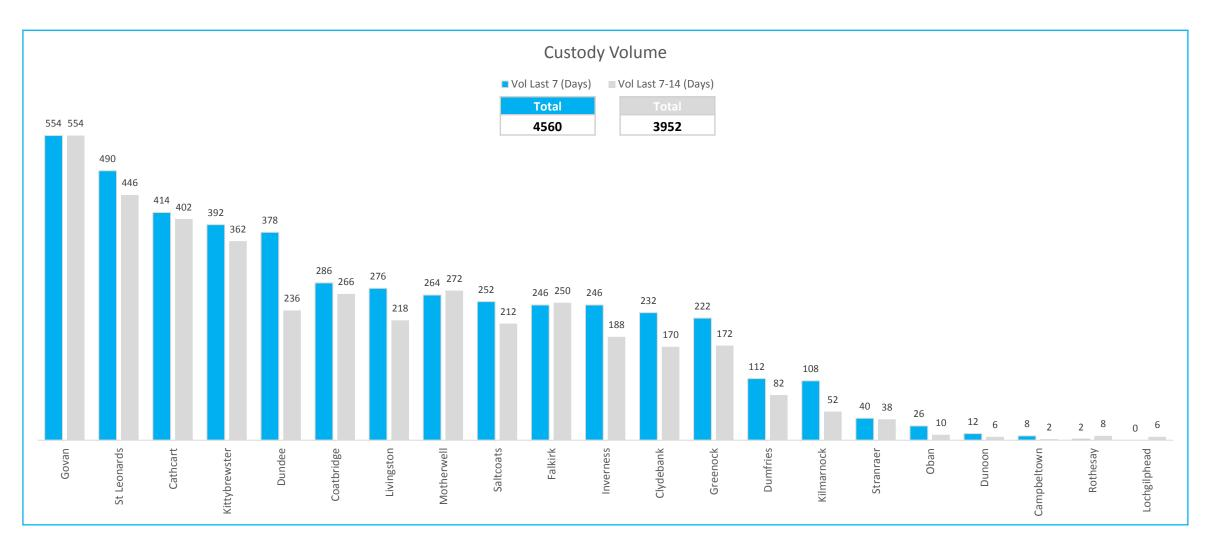
The recording process for testing has currently been revised. Due to this, a new recording process is being developed which will allow a return to tests by date.

| | | | | | | | | | | | | | | | | | March | 18-Mar | 19-Mar | 20-Mar | 21-Mar | 22-Mar | 23-Mar | 24-Mar | 25-Mar | 26-Mar | 27-Mar | 28-Mar | 29-Mar | 30-Mar | 31-Mar |
|--------------|-----------------------|-------------|-----------------------|-------------|----------|----------|---------|---------|-----------|--------|--------|--------|--------|--------|--------|--------|--------|--------|--------|--------|--------|--------|--------|--------|--------|--------|--------|--------|--------|--------|--------|
| | | | | | | | | | | | | | | | | | 2020 | 1424 | 1725 | 2587 | 2681 | 2765 | 2926 | 3238 | 3460 | 3619 | 3669 | 3731 | 3745 | 3716 | 3688 |
| | | | | | | | | | | | | | | | | | 2019 | 977 | 979 | 964 | 963 | 973 | 971 | 961 | 951 | 985 | 1018 | 1007 | 1006 | 993 | 994 |
| April | 01-Apr | 02-Apr | 03-Apr | 04-Apr | 05-Apr | 06-Apr | 07-Apr | 08-Apr | 09-Apr | 10-Apr | 11-Apr | 12-Apr | 13-Apr | 14-Apr | 15-Apr | 16-Apr | 17-Apr | 18-Apr | 19-Apr | 20-Apr | 21-Apr | 22-Apr | 23-Apr | 24-Apr | 25-Apr | 26-Apr | 27-Apr | 28-Apr | 29-Apr | 30-Apr | |
| 2020 | 3562 | 3421 | 3330 | 3258 | 3214 | 3114 | 2992 | 2871 | 2823 | 2730 | 2653 | 2619 | 2548 | 2440 | 2376 | 2347 | 2333 | 2301 | 2292 | 2268 | 2175 | 2105 | 2069 | 2015 | 1981 | 1954 | 1926 | 1870 | 1815 | 1783 | |
| 2019 | 987 | 995 | 983 | 985 | 976 | 965 | 968 | 978 | 993 | 1022 | 1006 | 1012 | 989 | 989 | 1000 | 1024 | 1024 | 1017 | 1006 | 993 | 988 | 981 | 992 | 988 | 1000 | 1000 | 988 | 984 | 963 | 978 | |
| | 01 | 00.04- | 02 May | 04 1400 | OF Mar | 06 May | 07-May | 08-May | 09-May | 10-May | 11-May | 12-May | 13-May | 14-Mav | 15-Mav | 16-Mav | 17-Mav | 18-Mav | 19-Mav | 20-May | 21-May | 22-May | 23-May | 24-May | 25-May | 26-Mav | 27-Mav | 28-May | 29-Mav | 30-Mav | 31-May |
| May | UT-INIAA | U2-IVIAY | US-IVIAY | 04-11/1ay | US-IVIAY | UU-IVIAY | or inay | 00 1010 | 0.5 10104 | 10 may | | | | | | | | | | | | | | | | | | | | | |
| 2020 | | 1720 | | 1686 | 1626 | 1550 | 1486 | 1385 | 1293 | 1266 | 1249 | 1217 | 1194 | 1182 | | | | 1072 | | 1053 | 1043 | | | | | | | 963 | 974 | 960 | 931 |
| | 1779 | | 1709 | | | | 1486 | | 1293 | | 1249 | | | 1182 | | | 1081 | 1072 | 1060 | 1053 | | 1058 | 1046 | 1026 | 1006 | 984 | 970 | 963 | 974 | | |
| 2020 | 1779 | 1720 981 | 1709 986 | 1686 999 | 1626 | 1550 | 1486 | 1385 | 1293 | 1266 | 1249 | 1217 | 1194 | 1182 | 1137 | 1102 | 1081 | 1072 | 1060 | 1053 | 1043 | 1058 | 1046 | 1026 | 1006 | 984 | 970 | 963 | 974 | 960 | |
| 2020 2019 | 1779 973 01-Jun | 1720 981 | 1709 986 03-Jun | 1686 999 | 1626 | 1550 | 1486 | 1385 | 1293 | 1266 | 1249 | 1217 | 1194 | 1182 | 1137 | 1102 | 1081 | 1072 | 1060 | 1053 | 1043 | 1058 | 1046 | 1026 | 1006 | 984 | 970 | 963 | 974 | 960 | |



Custody Volume

The below bar chart displays the custody volume in each custody centre weekly. In this chart the blue bar represents the volume over the last 7 days, and the grey bar represents the 7 days prior to that. As can be seen, custody volume has increased this week when compared to last week.





Custody Volume

The below bar chart displays the total custody volume over time. As can be seen, the number of custodies fell on the approach to 'lockdown', reaching their lowest level on 29th March. Since that date Custodies have steadily increased.

