COVID-19 WEEKLY BULLETIN 14 May – 20 May 2020

SERVING A CHANGING SCOTLAND



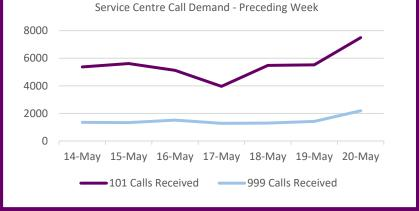


No figures should be considered as Official Police Statistics. These may not yet have been verified or validated.

OFFICIAL

Service Centre Demand

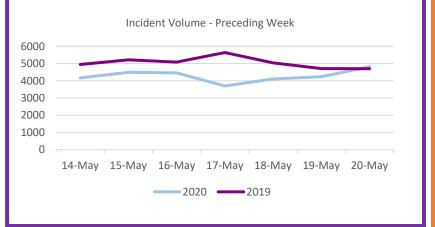
The volume of 101 calls and 999 calls to Police Scotland this week has remained relatively static. The only significant change is an upward turn on 20th May which coincided with good weather.



Incident Demand

Incident Demand Shift

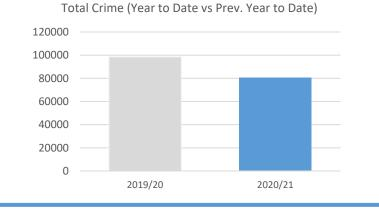
Incident volume this week shows similar levels compared to the same time last year. There has been no significant shift in demand over the last 7 days.



Crime Levels

Total Year to Date Crime Levels

Crime has continued to trend at levels lower than the seasonal average, and total volume year to date is still considerably lower than last year. Further data is available in the Crime slide.



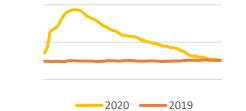
Staff Absence and Welfare

<u>Absences</u>

From mid-March, Police Scotland's absence levels rose to higher than normal rates until the end of March. Since this date, they have steadily reduced and are returning towards absence levels closer to those seen in 2019.

Staff COVID Screening

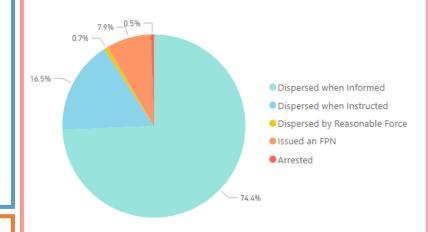
Testing of key workers for COVID-19 continues and the number of tests arranged for Police Scotland employees is broken down later in this report.



Coronavirus Legislation

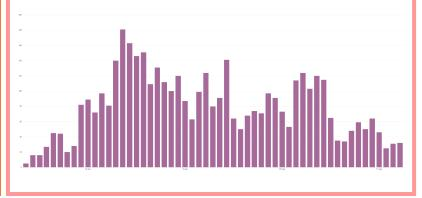
Co-operation with new Coronavirus Legislation

The below chart is indicative of the co-operation levels experienced by Police. The majority of interactions between Police and the public continue to be resolved without enforcement.

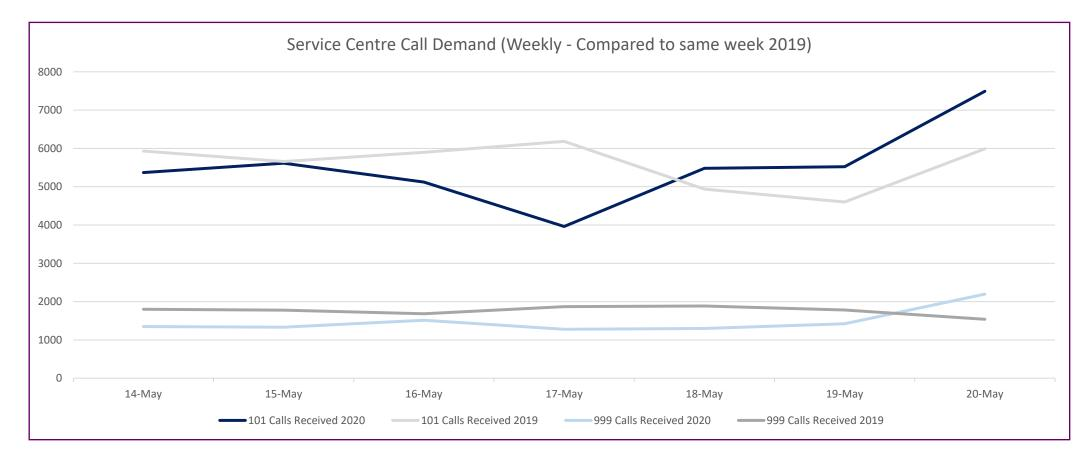


Total Number of Interactions Relating to Coronavirus Legislation

The below chart is indicative of the total number of FPNs issued and charges libelled since the introduction of the new legislation.

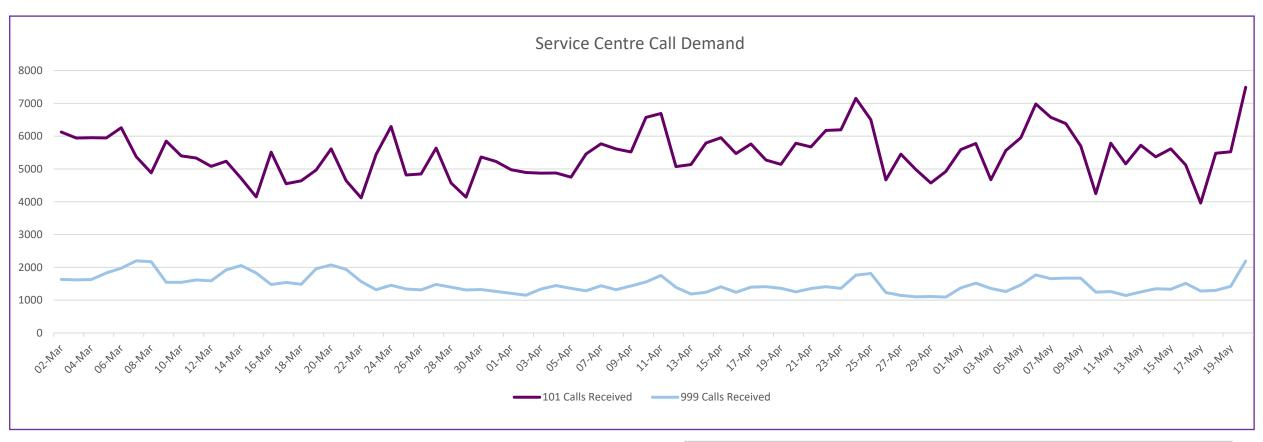






		14-May	15-May	16-May	17-May	18-May	19-May	20-May	Total
101 Calls Received	2020	5370	5614	5120	3961	5480	5523	7492	38560
101 Calls Received	2019	5932	5658	5899	6185	4938	4601	5990	39203
999 Calls Received	2020	1348	1333	1514	1278	1299	1421	2194	10387
999 Calls Received	2019	1800	1778	1684	1869	1886	1781	1539	12337



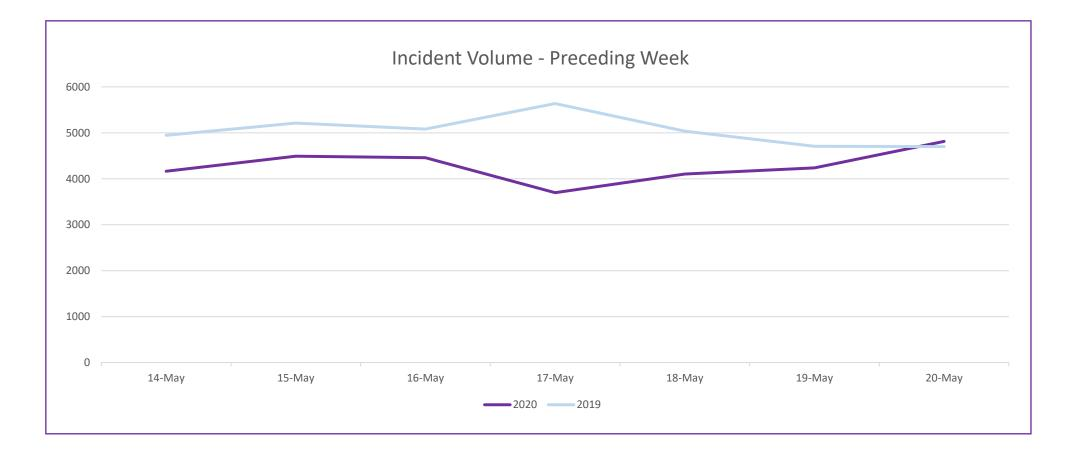


	19-Mar	20-Mar	21-Mar	22-Mar	23-Mar	24-Mar	25-Mar	26-Mar	27-Mar	28-Mar	29-Mar	30-Mar	31-Mar
101	3029	3362	3484	2852	4196	4755	4499	4510	4784	4169	3115	4977	4866
999	1904	2038	1929	1558	1311	1447	1336	1299	1471	1391	1302	1314	1259

		1-Apr	2-Apr	3-Apr	4-Apr	5-Apr	6-Apr	7-Apr	8-Apr	9-Apr	10-Apr	11-Apr	12-Apr	13-Apr	14-Apr	15-Apr	16-Apr	17-Apr	18-Apr	19-Apr	20-Apr	21-Apr	22-Apr	23-Apr	24-Apr	25-Apr	26-Apr	27-Apr	28-Apr	29-Apr	30-Apr
10)1	4579	4550	4506	3753	3618	4935	4873	4663	4332	4954	4654	4394	4881	4846	4780	4861	4793	4874	4303	4856	4647	4728	4530	4910	5101	4311	4739	4647	4295	4494
99	9	1204	1145	1333	1440	1355	1272	1432	1312	1426	1545	1739	1386	1182	1232	1403	1238	1391	1406	1354	1248	1348	1408	1353	1752	1808	1231	1137	1090	1106	1082

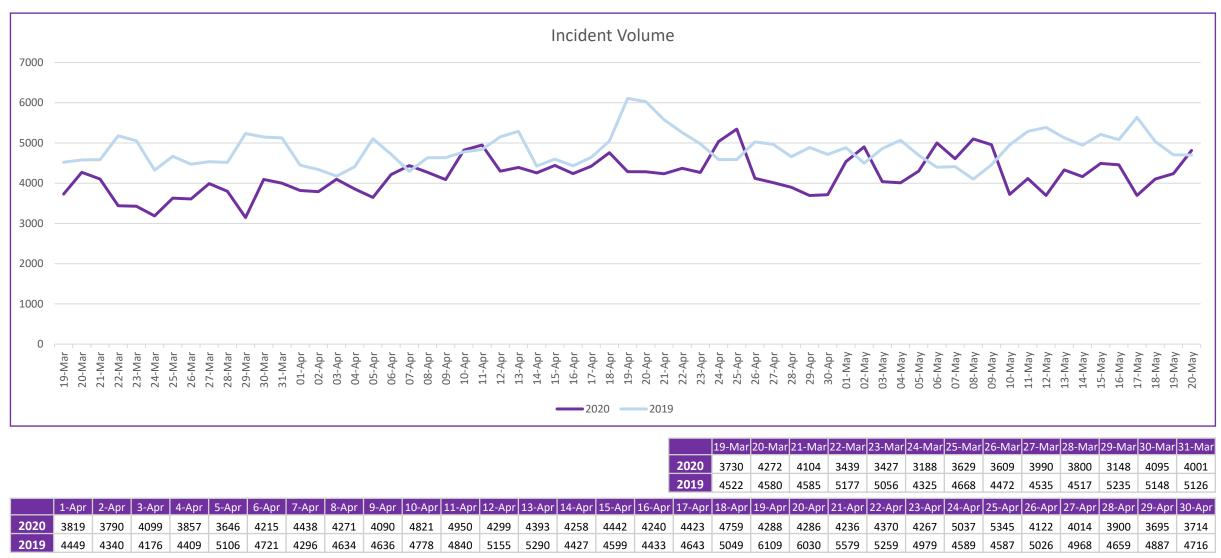
	1-May	2-May	3-May	4-May	5-May	6-May	7-May	8-May	9-May	10-May	11-May	12-May	13-May	14-May	15-May	16-May	17-May	18-May	19-May	20-May	Total
101	4884	5017	4069	4630	4340	4751	4665	5008	4865	3974	4764	4701	5205	5370	5614	5120	3961	5480	5523	7492	251878
999	1369	1509	1353	1257	1461	1761	1644	1670	1666	1240	1257	1135	1244	1348	1333	1514	1278	1299	1421	2194	88870





	14-May	15-May	16-May	17-May	18-May	19-May	20-May	Total
2020	4164	4492	4458	3697	4104	4237	4814	29966
2019	4946	5213	5083	5637	5037	4707	4701	35324

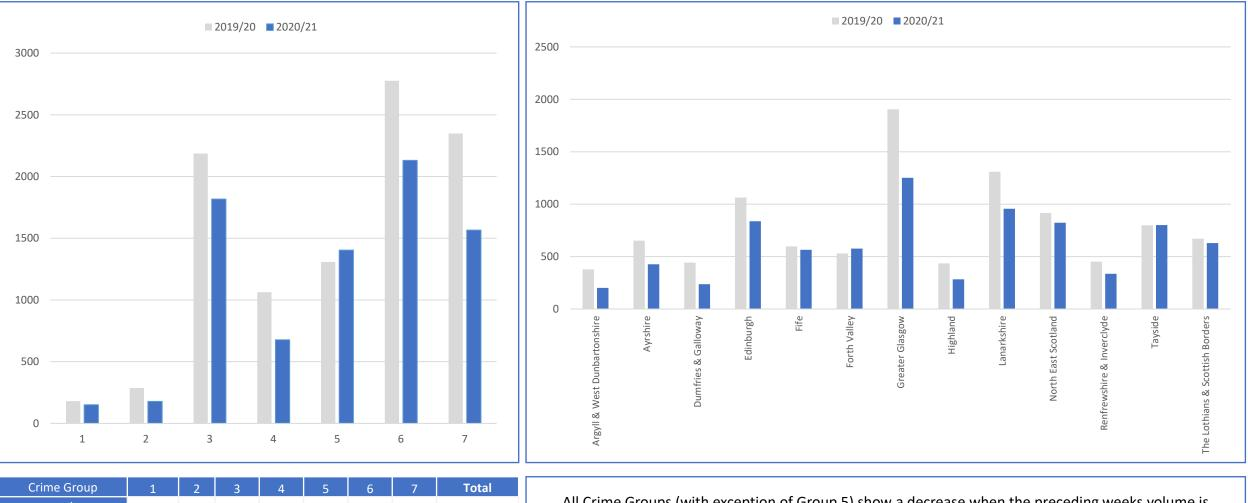




	1-May	2-May	3-May	4-May	5-May	6-May	7-May	8-May	9-May	10-May	11-May	12-May	13-May	14-May	15-May	16-May	17-May	18-May	19-May	20-May	Total
2020	4538	4904	4038	4011	4301	5001	4609	5101	4957	3722	4116	3696	4331	4164	4492	4458	3697	4104	4237	4814	264083
2019	4884	4500	4860	5069	4696	4399	4412	4102	4456	4954	5290	5386	5130	4946	5213	5083	5637	5037	4707	4701	304777

OFFICIAL





Crime Group	1	2	3	4	5	6	7	Total
2019/20	180	287	2186	1063	1308	2776	2348	10148
2020/21	151	178	1817	677	1404	2131	1566	7924

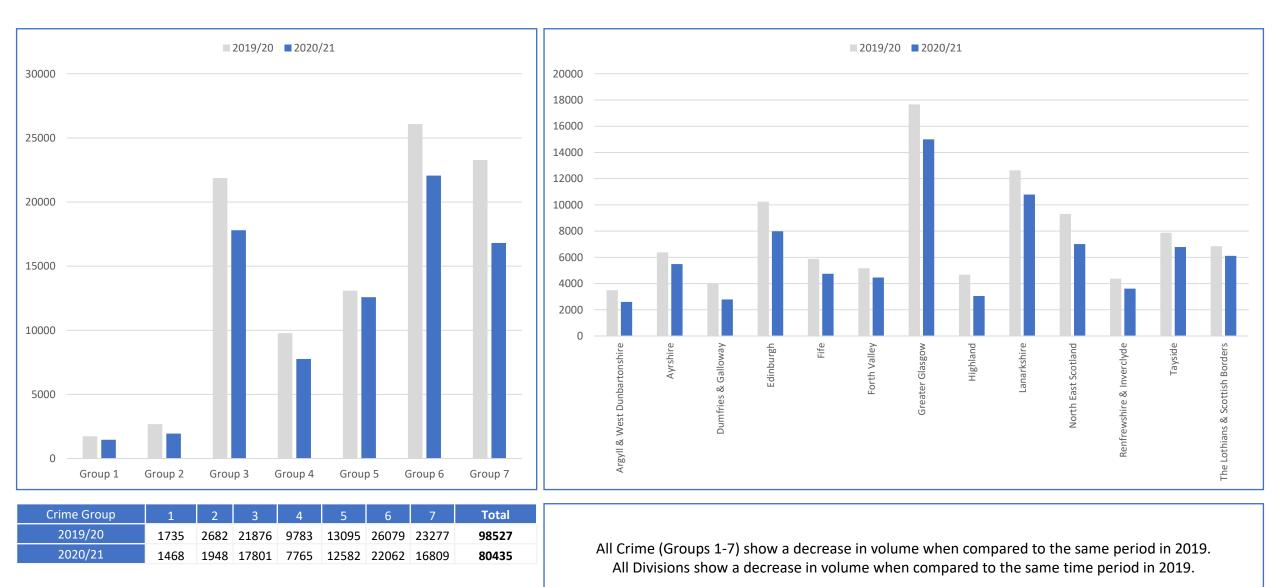
All Crime Groups (with exception of Group 5) show a decrease when the preceding weeks volume is compared to the same period in 2019.

Forth Valley & Tayside show a slight increase in crime when the preceding weeks volume is compared to the same period in 2019. All other divisions show a reduction.

More information regarding Crime Groups can be found via this link



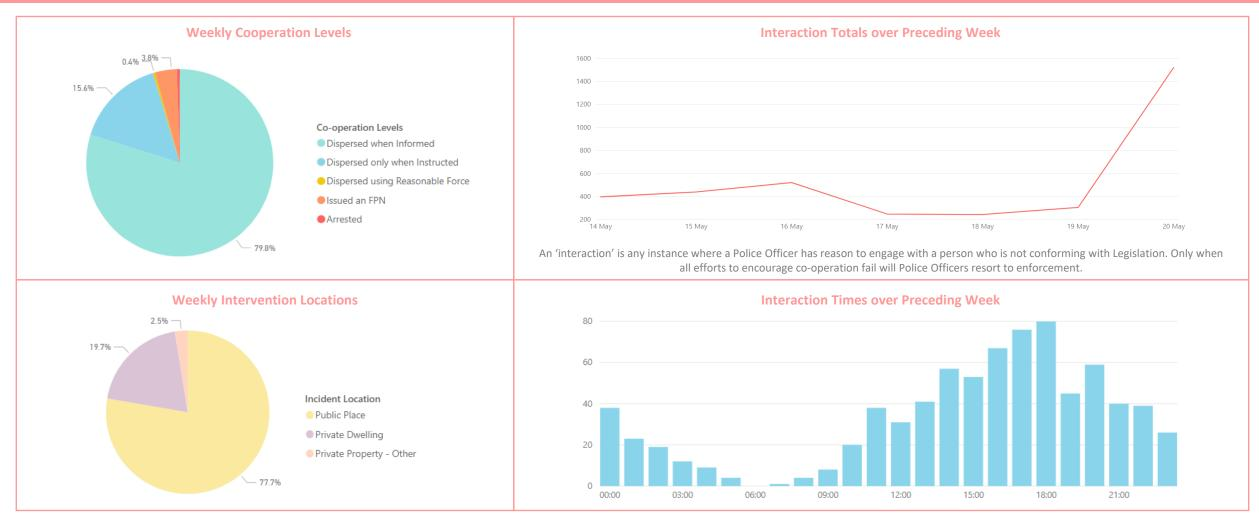
Cumulative Crime Demand (9 March – 17 May 2020)



More information regarding Crime Groups can be found via this link



Weekly Coronavirus Legislation Co-operation (14 – 20 May 2020)

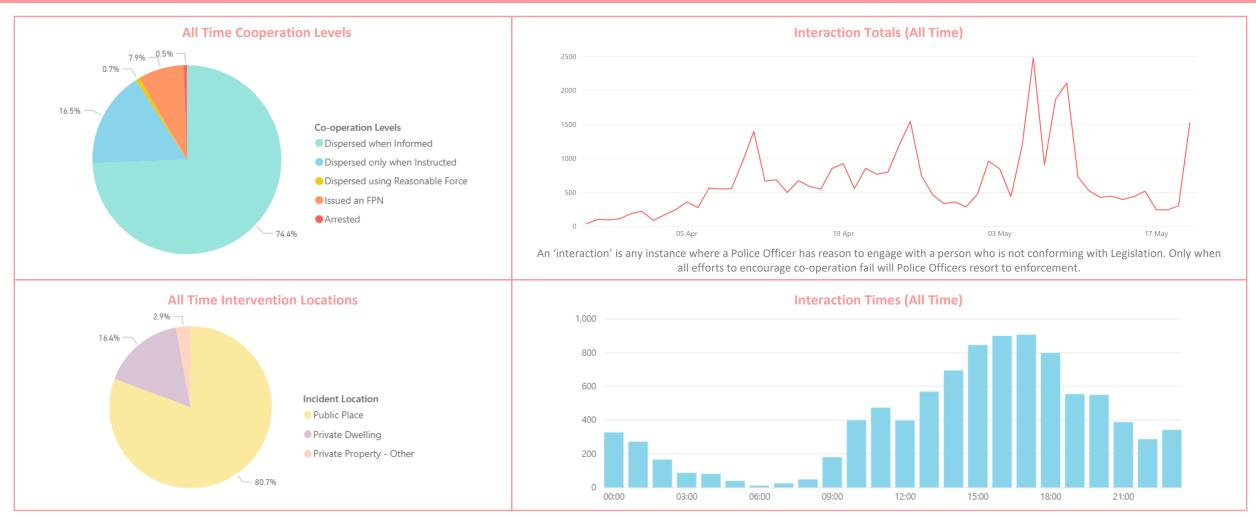


In response to the introduction of The Health Protection (Coronavirus) (Restrictions) (Scotland) Regulations 2020 and Coronavirus Act 2020, Police Scotland developed a 'Coronavirus Interventions' (CVI) recording system. This system allowed Police Scotland to begin gathering data in relation to the public co-operation levels with the new legislation. This system relies on Police Officers manually updating the system with the co-operation level when they encounter an individual in contravention of the new legislation.

Due to the manual input required to form this data set, the contents of this slide are indicative only. Actual figures will differ from those recorded on Crime Systems (please see slide 11), may be subject to change, and cannot be considered Official Police Statistics. They do provide an indication of the public co-operation levels across Scotland.



Coronavirus Legislation Co-operation (27 March – 20 May)



In response to the introduction of The Health Protection (Coronavirus) (Restrictions) (Scotland) Regulations 2020 and Coronavirus Act 2020, Police Scotland developed a 'Coronavirus Interventions' (CVI) recording system. This system allowed Police Scotland to begin gathering data in relation to the public co-operation levels with the new legislation. This system relies on Police Officers manually updating the system with the co-operation level when they encounter an individual in contravention of the new legislation.

Due to the manual input required to form this data set, the contents of this slide are indicative only. Actual figures will differ from those recorded on Crime Systems (please see slide 11), may be subject to change, and cannot be considered Official Police Statistics. They do provide an indication of the public co-operation levels across Scotland.



44

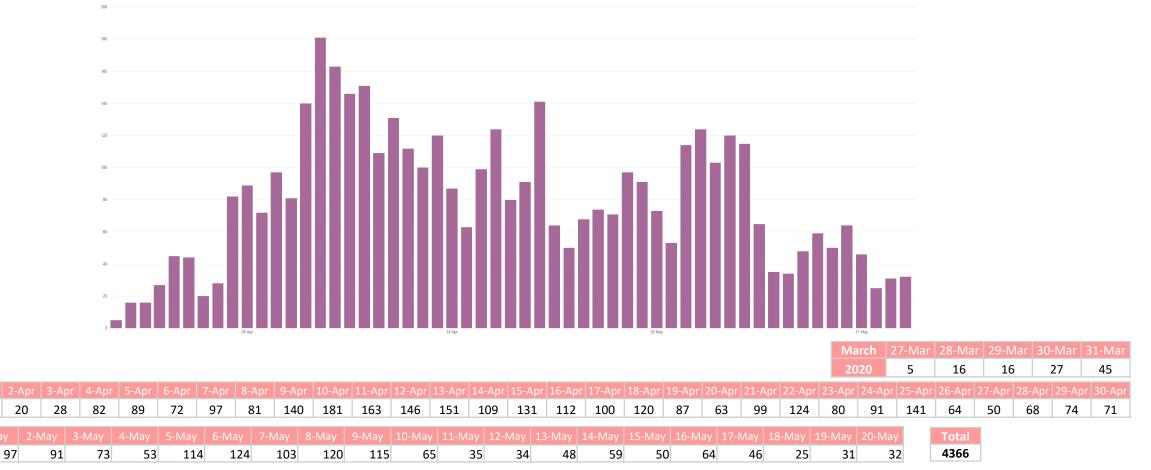
May

The following is a summary of all 'enforcement' action in relation to both The Health Protection (Coronavirus) (Restrictions) (Scotland) Regulations 2020 and Coronavirus Act 2020.

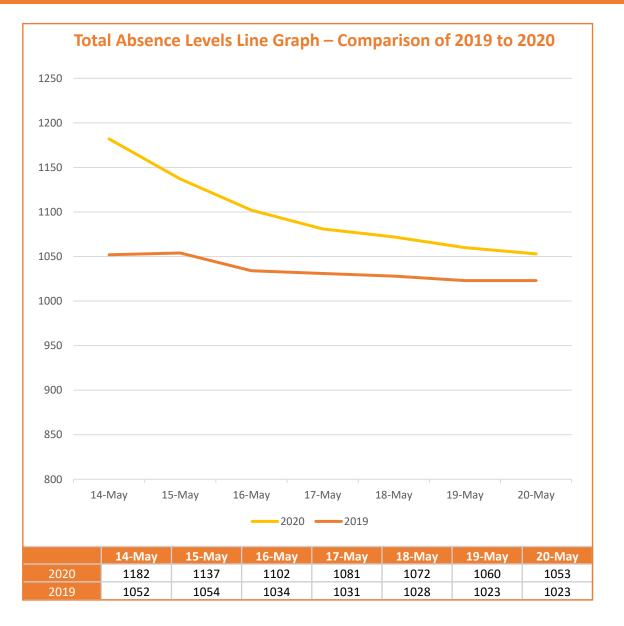
This includes all Fixed Penalty Notices issued and processed by Police Scotland. It also includes all occasions that a charge was libelled and recorded on Police Scotland's Crime Recording System against a person in relation to the aforementioned legislation. This is a true value of the volume of recorded 'enforcement' activity, but does not provide the granularity of the Coronavirus Intervention (CVI) recording system and does not capture the earlier phases of the '4 E's' approach.

These values remain subject to change as offences are retrospectively added or amended and do not match the indicative 'enforcement' values from the CVI recording system.

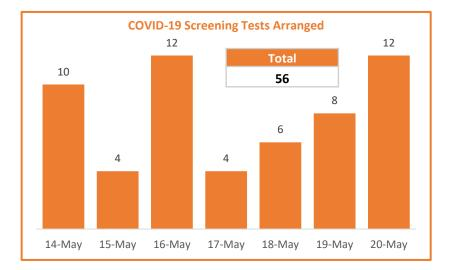
Volume of Covid-19 Charges by Date





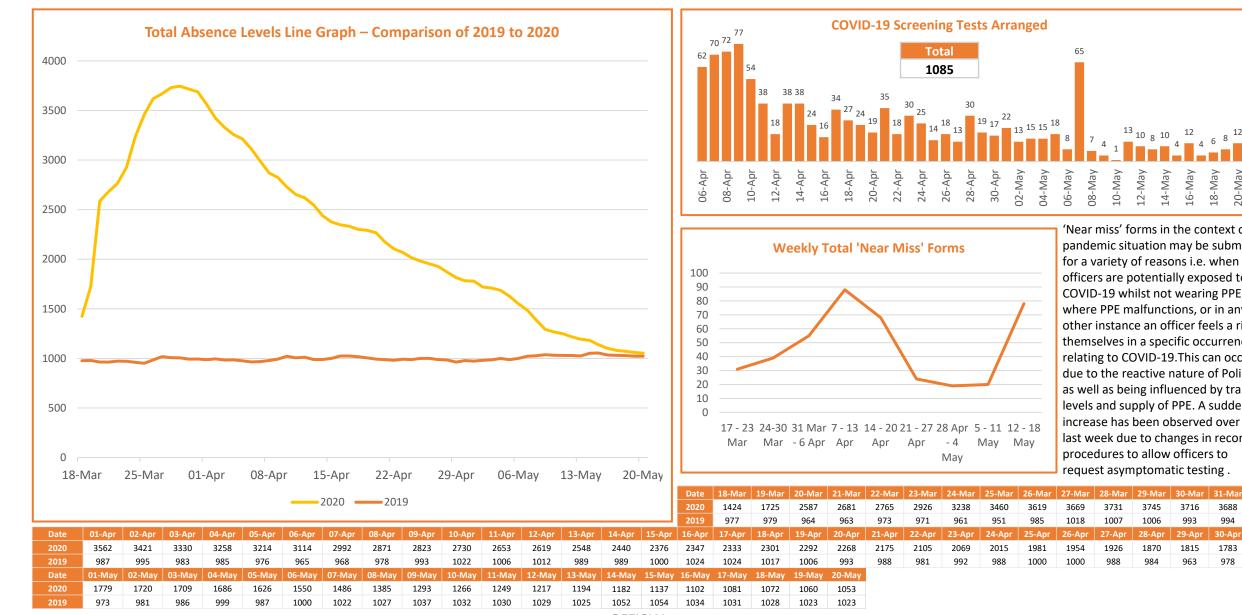


	Police Scotland Current Absences										
As of 20 th May 2020	No.	Change from same day previous week	Change from same day previous week (%)								
COVID-19	237	-141	-37%								
Total Absences	1053	-149	-12%								





All Absence (18 March – 20 May 2020)



OFFICIAL No figures should be considered as Official Police Statistics. These may not yet have been verified or validated.

pandemic situation may be submitted for a variety of reasons i.e. when officers are potentially exposed to COVID-19 whilst not wearing PPE, where PPE malfunctions, or in any other instance an officer feels a risk to themselves in a specific occurrence relating to COVID-19. This can occur due to the reactive nature of Policing, as well as being influenced by training levels and supply of PPE. A sudden increase has been observed over the last week due to changes in recording procedures to allow officers to request asymptomatic testing.

'Near miss' forms in the context of the

 13 10 $_8$ 10

12

12

20-May

65

06-May

08-May 10-May 12-May 14-May 16-May 18-May

30

28-Apr

- 4

3238

961

23-Apr

2069

992

May May

3460

951

24-Apr

2015

988

3619

985

1981

1000

25-Apr 26-Apr

3669

1018

1954

1000

3731

1007

27-Apr

1926

988

3745

1006

28-Apr

1870

984

3716

993

1815

963

29-Apr 30-Apr

19 ₁₇ ²²

30-Apr 02-May 04-May

13 15 15 ¹⁸

OFFICIAL

3688

994

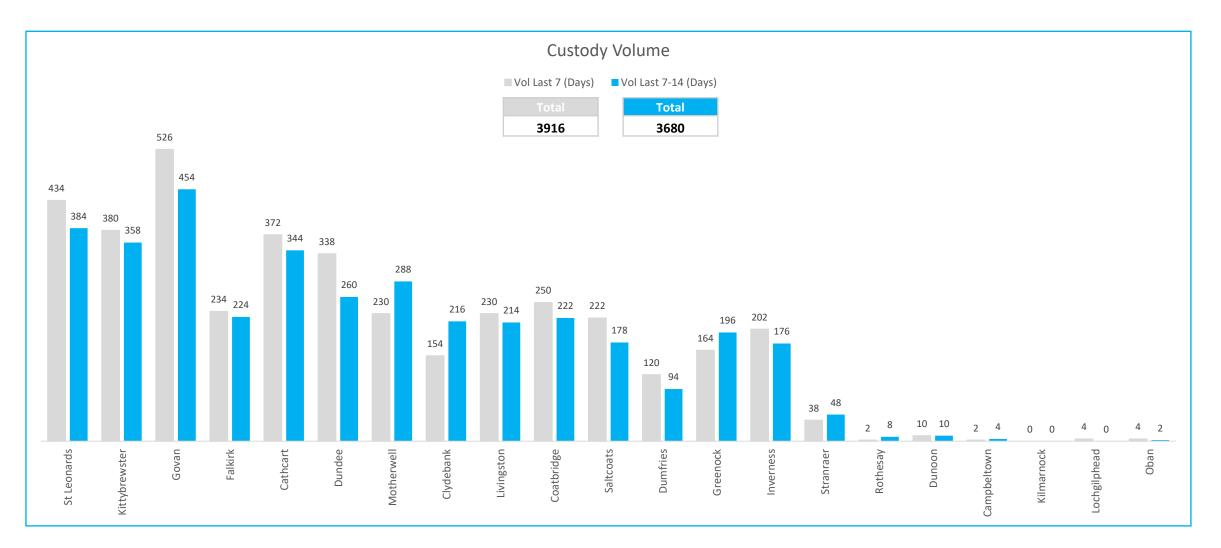
1783

978



Custody Volume

The below bar chart displays the custody volume in each custody centre weekly. In this chart the blue bar represents the volume over the last 7 days (7-13 May 2020), and the grey bar represents the 7 days prior to that. As can be seen, custody volume has remain static over the last 2 weeks.





Custody Volume

The below bar chart displays the total custody volume over time. As can be seen, the number of custodies fell on the approach to 'lockdown', reaching their lowest level on 29th March. Since that date Custodies have steadily increased.

