COVID-19 WEEKLY BULLETIN 11 June – 17 June 2020

SERVING A
CHANGING SCOTLAND

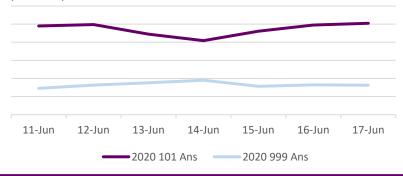


SCOTTISH POLICE AUTHORITY

Service Centre Demand

Service Centre Demand

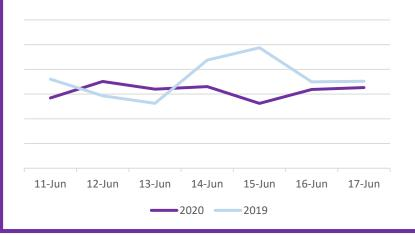
The volume of 101 calls answered has remained at a relatively consistent level over the reporting period, despite a decrease at the weekend. The volume of 999 calls answered is comparable to the previous year.



Incident Demand

Incident Demand

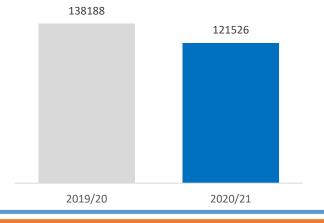
Incident volume this week has remained at a relatively consistent level but shows lower levels compared to the same time last year. This has also seen an increase from the previous week.



Crime Levels

Crime Volume (19 March – Present compared to Previous Year)

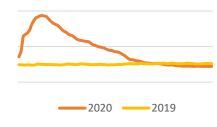
Crime has continued to trend at levels lower than the seasonal average, and total volume year to date is still considerably lower than last year. Total 'Year to Date' volume is displayed below, further data is available in the Crime slide.



Staff Absence and Welfare

Absences

Absences are now trending lower when compared to 2019.



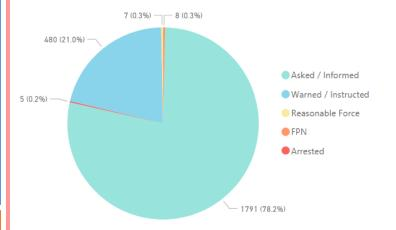
Staff COVID Screening

Testing of key workers for COVID-19 continues and the number of tests arranged for Police Scotland employees is broken down later in this report.

Coronavirus Legislation

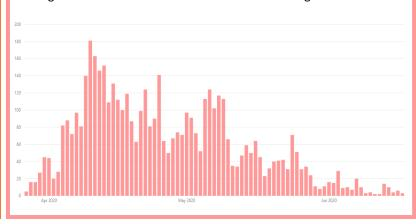
Co-operation with new Coronavirus Legislation

The below chart is indicative of the co-operation levels experienced by Police over the last 7 days. The vast majority of interactions between Police and the public continue to be resolved without enforcement.



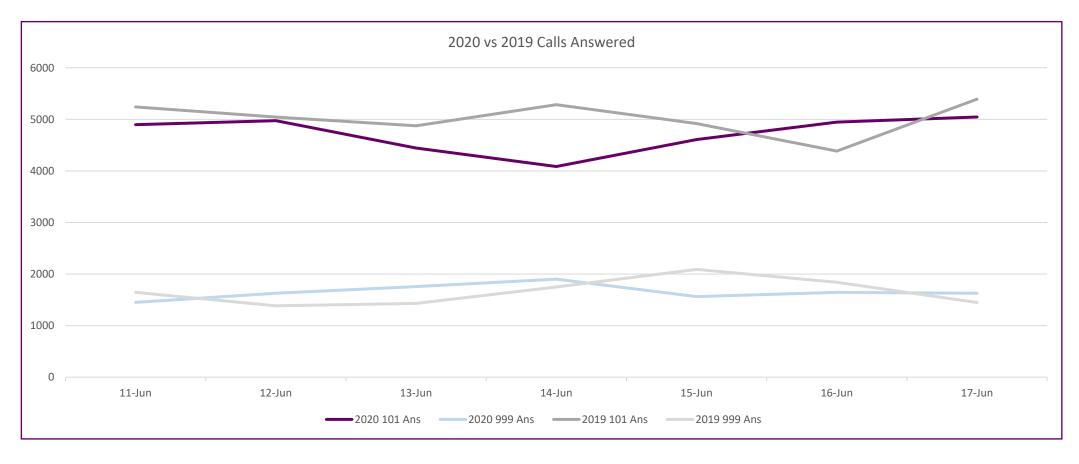
Total Number of Interactions Relating to Coronavirus Legislation

The below chart is indicative of the total number of FPNs issued and charges libelled since the introduction of the new legislation.





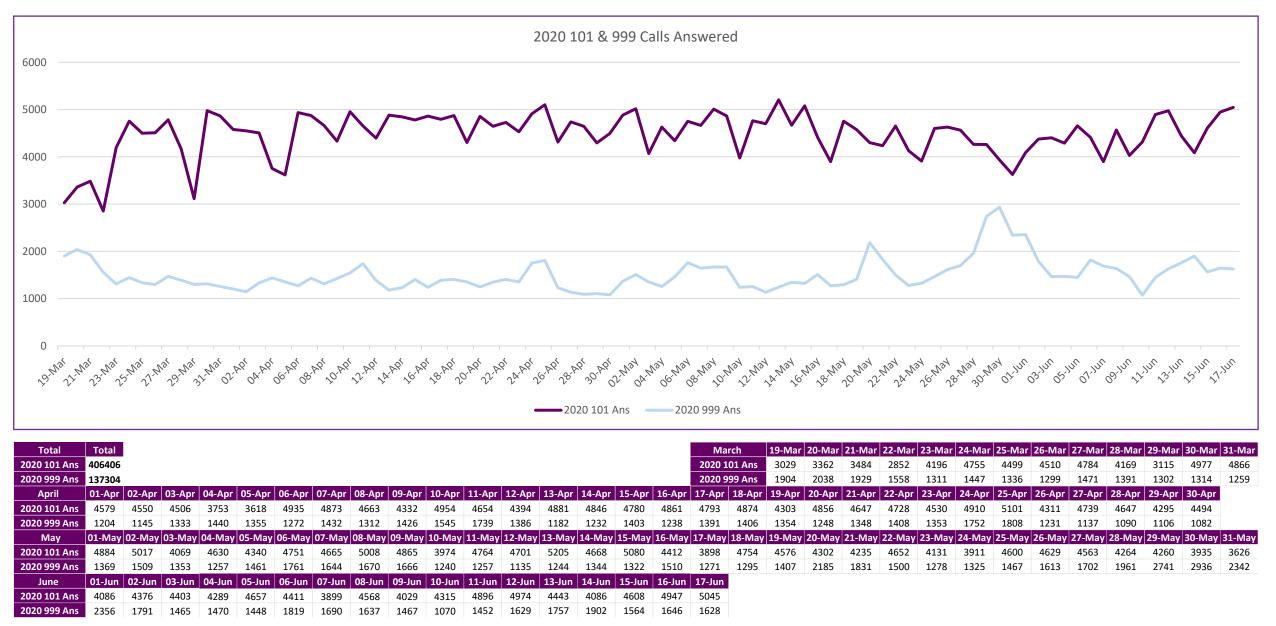
Weekly Service Centre Demand (11 June - 17 June 2020)



	11-Jun	12-Jun	13-Jun	14-Jun	15-Jun	16-Jun	17-Jun	Total
2020 101 Ans	4896	4974	4443	4086	4608	4947	5045	32999
2020 999 Ans	1452	1629	1757	1902	1564	1646	1628	11578
2019 101 Ans	5241	5044	4875	5285	4919	4385	5391	35140
2019 999 Ans	1645	1385	1431	1749	2090	1841	1448	11589



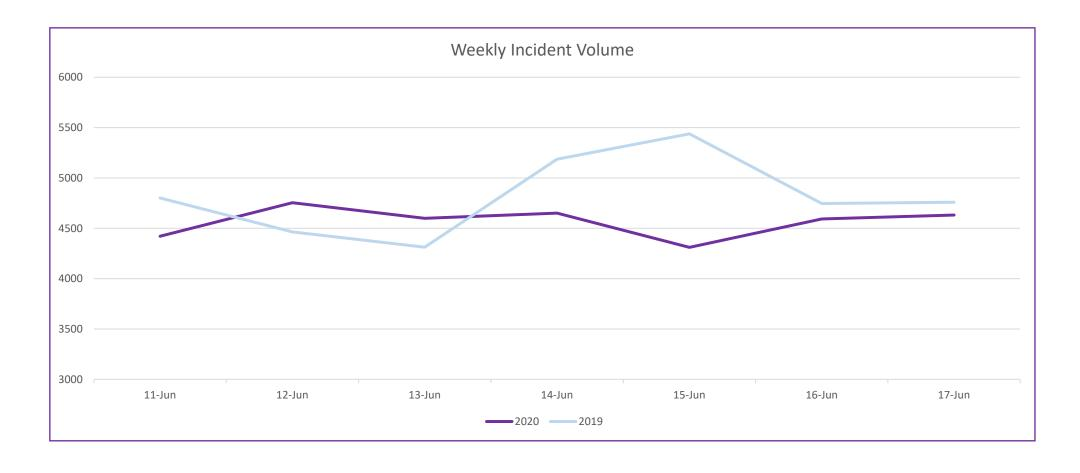
Cumulative Service Centre Demand (19 March – 17 June 2020)



No figures should be considered as Official Police Statistics. These may not yet have been verified or validated.



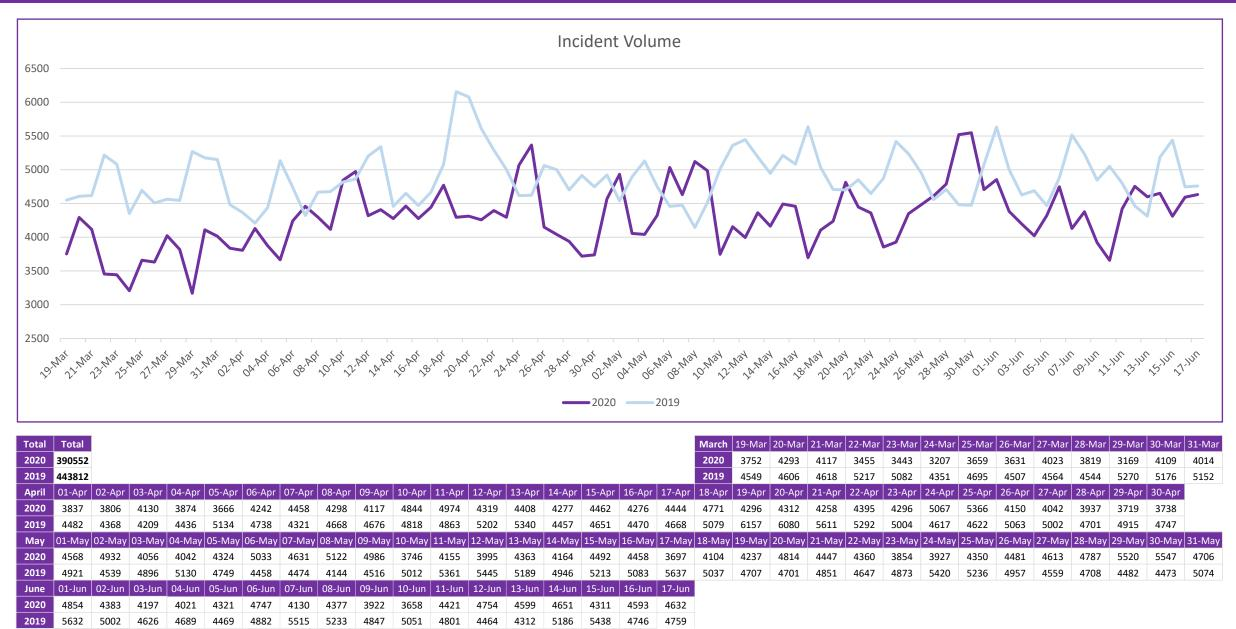
Weekly Incident Demand (11 June - 17 June 2020)



	11-Jun	12-Jun	13-Jun	14-Jun	15-Jun	16-Jun	17-Jun	Total
2020	4421	4754	4599	4651	4311	4593	4632	31961
2019	4801	4464	4312	5186	5438	4746	4759	33706



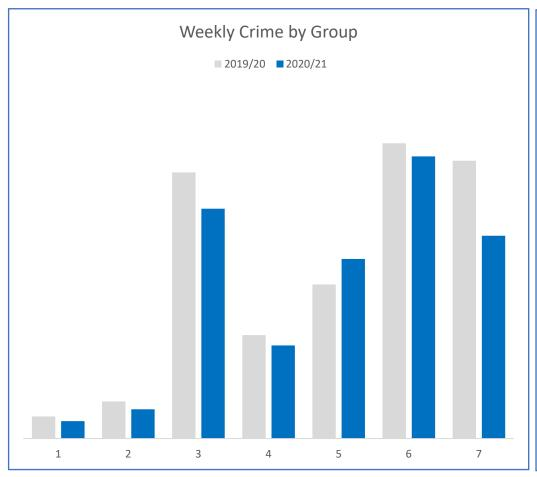
Cumulative Incident Demand (19 March – 17 June 2020)

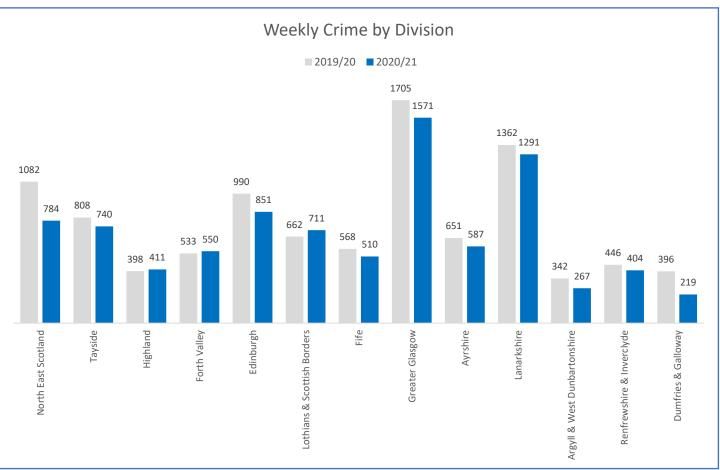


Note: No figures should be considered as Official Police Statistics. These may not yet have been verified or validated.



Weekly Crime Demand (8 June - 14 June 2020)





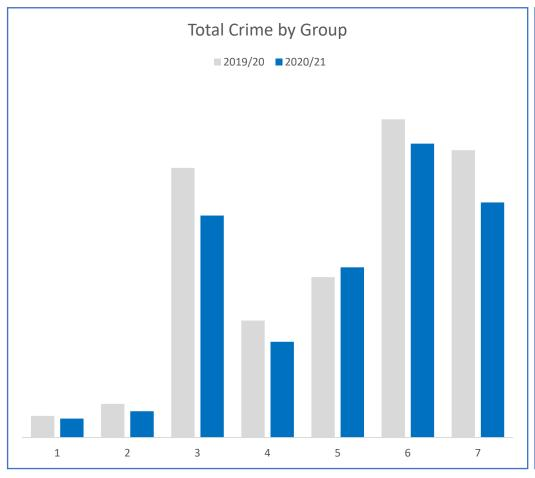
Crime Group	1	2	3	4	5	6	7	Total
2019/20	190	319	2289	890	1325	2540	2390	9943
2020/21	150	252	1977	801	1545	2427	1744	8896

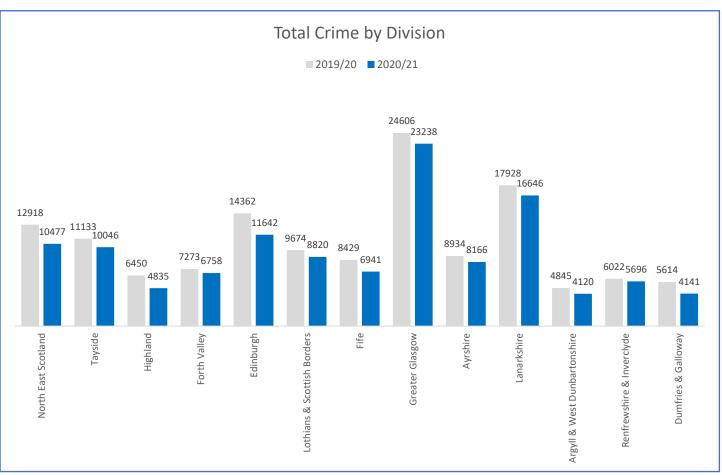
More information regarding Crime Groups can be found via this link

Most Crime Groups (with exception of Group 5) show a decrease when the preceding weeks volume is compared to the same period in 2019. Most divisions have noted a decrease in crime volumes, with the exception Highland, Forth Valley and Lothian & Scottish Borders.



Cumulative Crime Demand (9 March – 14 June 2020)





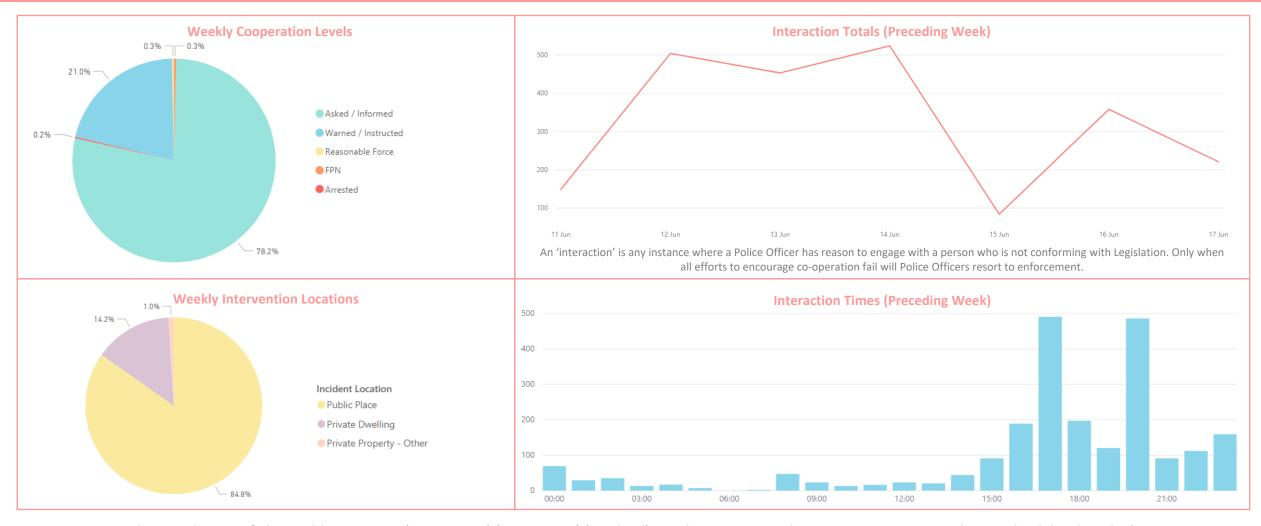
Crime Group	1	2	3	4	5	6	7	Total
2019/20	2479	3852	30851	13380	18353	36401	32872	138188
2020/21	2168	3011	25392	10951	19478	33627	26899	121526

More information regarding Crime Groups can be found via this link

All Crime Groups (with the exception of Group 5) show a decrease in volume when compared to the same period in 2019. Group 5 crime is slightly higher in volume and has increased in the weekly records as mentioned. All Divisions show a decrease in volume when compared to the same time period in 2019.



Weekly Coronavirus Legislation Co-operation (11 June – 17 June 2020)

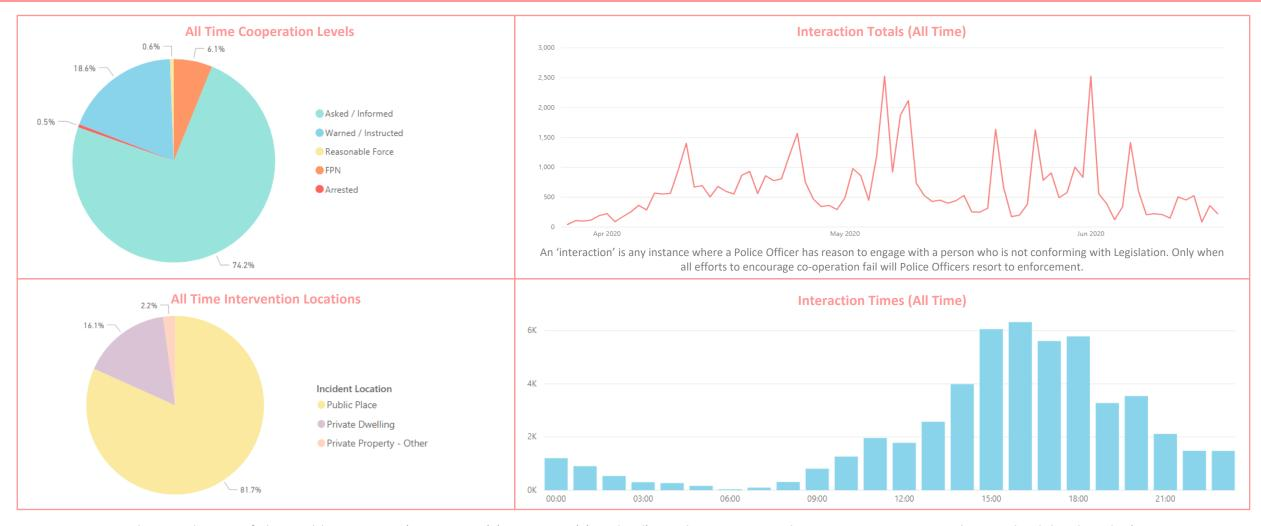


In response to the introduction of The Health Protection (Coronavirus) (Restrictions) (Scotland) Regulations 2020 and Coronavirus Act 2020, Police Scotland developed a 'Coronavirus Interventions' (CVI) recording system. This system allowed Police Scotland to begin gathering data in relation to the public co-operation levels with the new legislation. This system relies on Police Officers manually updating the system with the co-operation level when they encounter an individual in contravention of the new legislation.

Due to the manual input required to form this data set, the contents of this slide are indicative only. Actual figures will differ from those recorded on Crime Systems (please see slide 11), may be subject to change, and cannot be considered Official Police Statistics. They do provide an indication of the public co-operation levels across Scotland.



Coronavirus Legislation Co-operation (27 March – 17 June 2020)



In response to the introduction of The Health Protection (Coronavirus) (Restrictions) (Scotland) Regulations 2020 and Coronavirus Act 2020, Police Scotland developed a 'Coronavirus Interventions' (CVI) recording system. This system allowed Police Scotland to begin gathering data in relation to the public co-operation levels with the new legislation. This system relies on Police Officers manually updating the system with the co-operation level when they encounter an individual in contravention of the new legislation.

Due to the manual input required to form this data set, the contents of this slide are indicative only. Actual figures will differ from those recorded on Crime Systems (please see slide 11), may be subject to change, and cannot be considered Official Police Statistics. They do provide an indication of the public co-operation levels across Scotland.

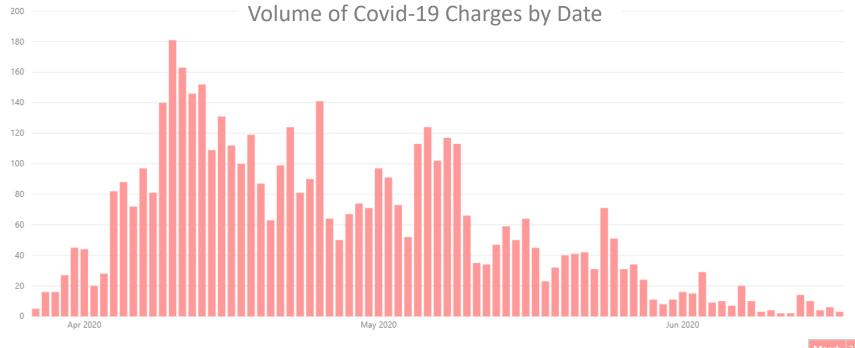


'Enforcement' of Coronavirus specific legislation

The following is a summary of all 'enforcement' action in relation to both The Health Protection (Coronavirus) (Restrictions) (Scotland) Regulations 2020 and Coronavirus Act 2020.

This includes all Fixed Penalty Notices issued and processed by Police Scotland. It also includes all occasions that a charge was libelled and recorded on Police Scotland's Crime Recording System against a person in relation to the aforementioned legislation. This is a true value of the volume of recorded 'enforcement' activity, but does not provide the granularity of the Coronavirus Intervention (CVI) recording system and does not capture the earlier phases of the '4 E's' approach.

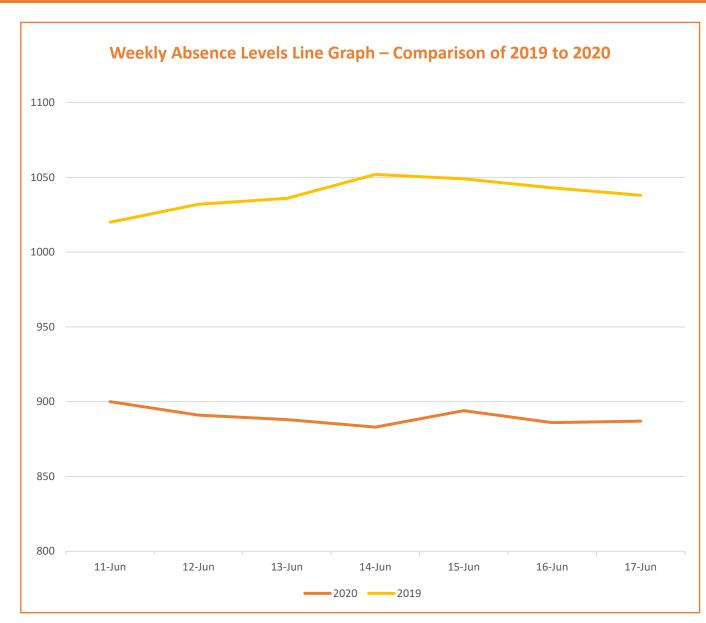
These values remain subject to change as offences are retrospectively added or amended and do not match the indicative 'enforcement' values from the CVI recording system.



Total	Total																									March	27-Mar	28-Mar	29-Mar	30-Mar	31-Mar
2020	4881																									2020	5	16	16	27	45
April		02-Apr					07-Apr		09-Apr			12-Apr						18-Apr	19-Apr	20-Apr	21-Apr	22-Apr			25-Apr				29-Apr		
2020	44	20	28	82	88	72	97	81	140	181	163	146	152	109	131	112	100	119	87	63	99	124	81	90	141	64	50	67	74	71	
May	01-May	02-May		04-May		06-May	07-May	08-May	09-May		11-May	12-May	13-May	14-May	15-May	16-May		18-May		20-May	21-May	22-May	23-May		25-May		27-May	28-May	29-May	30-May	31-May
2020	97	91	73	52	113	124	102	117	113	66	35	34	47	59	50	64	45	23	32	40	41	42	31	71	51	31	34	24	11	8	11
June		02-Jun	03-lun	04-Jun		06-Jun	07-lun	08-lun	09-lun	10-lun																					



Weekly Absence (11 June – 17 June 2020)

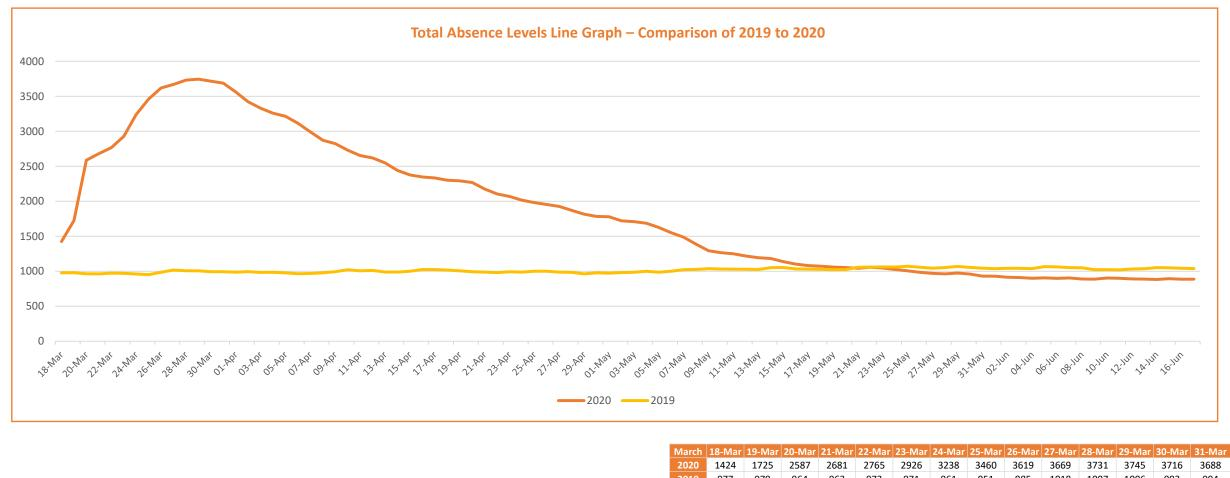


Police Scotland Current Absences												
17 th June 2020	No.	Change from same day previous week	Change from same day previous week (%)									
COVID-19	82	-6	-7%									
Total Absences	887	-16	-2%									

Date	11-Jun	12-Jun	13-Jun	14-Jun	15-Jun	16-Jun	17-Jun
2020	900	891	888	883	894	886	887
2019	1020	1032	1036	1052	1049	1043	1038



Total Absence (18 March – 17 June 2020)



																	2020	1424	1725	2587	2681	2765	2926	3238	3460	3619	3669	3731	3745	3716	3688
																	2019	977	979	964	963	973	971	961	951	985	1018	1007	1006	993	994
Apri	01-Apr	02-Apr	03-Apr	04-Apr	05-Apr	06-Apr	07-Apr	08-Apr	09-Apr	10-Apr	11-Apr	12-Apr	13-Apr	14-Apr	15-Apr	16-Apr	17-Apr	18-Apr	19-Apr	20-Apr	21-Apr	22-Apr	23-Apr	24-Apr	25-Apr	26-Apr	27-Apr	28-Apr	29-Apr	30-Apr	
2020	3562	3421	3330	3258	3214	3114	2992	2871	2823	2730	2653	2619	2548	2440	2376	2347	2333	2301	2292	2268	2175	2105	2069	2015	1981	1954	1926	1870	1815	1783	
2019	987	995	983	985	976	965	968	978	993	1022	1006	1012	989	989	1000	1024	1024	1017	1006	993	988	981	992	988	1000	1000	988	984	963	978	
May	01-May	02-May	03-May	04-May	05-May	06-May	07-May	08-May	09-May	10-May	11-May	12-May	13-May	14-May	15-May	16-May	17-May	18-May	19-May	20-May	21-May	22-May	23-May	24-May	25-May	26-May	27-May	28-May	29-May	30-May	31-May
2020	1779	1720	1700	1606	4636	4550	1.400	4205	4202	4000										4050			4046	4000				0.00	074	000	021
		1/20	1/09	1090	1626	1550	1486	1385	1293	1266	1249	1217	1194	1182	1137	1102	1081	1072	1060	1053	1043	1058	1046	1026	1006	984	970	963	9/4	960	931
2019	973		986					1385						1182 1052				1072												1055	
2019 May	973 01 -Jun	981	986	999	987	1000	1022	1027	1037	1032	1030	1029	1025	1052	1054	1034	1031	1028													
2019 May 2020	973 01-Jun 929	981	986	999 04-Jun	987	1000 06-Jun	1022 07-Jun	1027	1037	1032	1030 11-Jun	1029	1025	1052	1054	1034	1031	1028													



Near Miss and Testing Data (w/e 23 March – 15 June 2020)



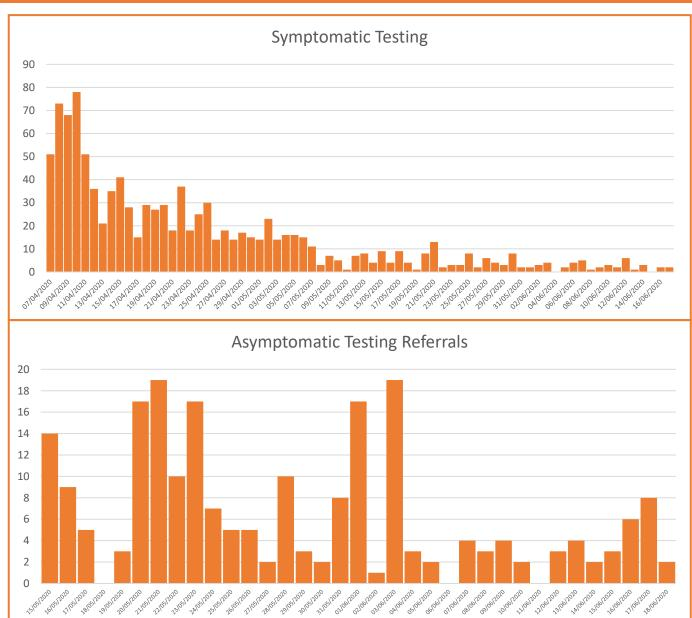
'Near miss' forms in the context of the pandemic situation may be submitted for a variety of reasons. i.e. when officers are potentially exposed to: COVID-19 whilst not wearing PPE, where PPE malfunctions, or in any other instance an officer feels a risk to themselves in a specific occurrence relating to COVID-19.

This can occur due to the reactive nature of policing, as well as being influenced by training levels and supply of PPE. The number of forms have decreased over the last week.

The amount of forms submitted continues to be attributable to the process for requesting an asymptomatic COVID-19 screening test due to an occupational risk, requiring the submission of a 'near-miss' form. Many of the reports would not have been submitted without this requirement. The number of incidents where a lack of PPE is identified has not risen.



Testing Data (7 April – 17 June 2020)



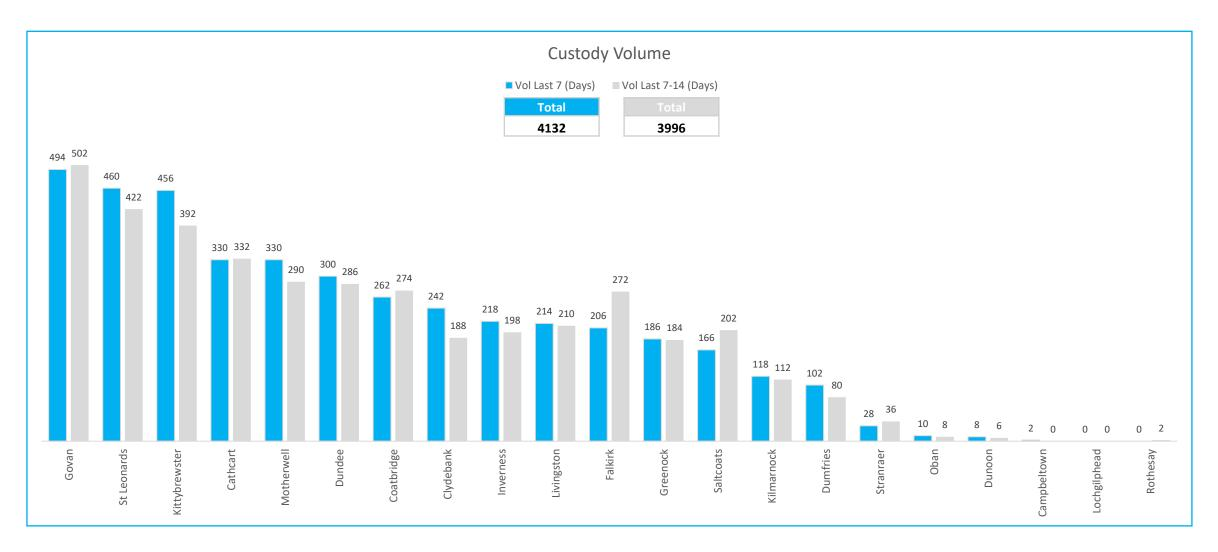
Police Scotland Testing Data													
Total Referrals	Total Referrals Tested Positive Tested Negative Inconclusive												
Symptomatic Testing													
1184	161	938	21										
Asymptomatic Testing													
235	235 0 205 1												
	Contact	Tracing											
2	0	2	0										
	Other: Locally A	Arranged Tests											
311	40	268	2										

Locally arranged tests may refer to Divisional arrangements, self arranged tests or those arranged by the NHS.



Custody Volume

The below bar chart displays the custody volume in each custody centre weekly. In this chart the blue bar represents the volume over the last 7 days, and the grey bar represents the 7 days prior to that. As can be seen, custody volume has decreased this week when compared to last week.





Custody Volume

The below line graph displays the total custody volume over time. As can be seen, the number of custodies fell on the approach to 'lockdown', reaching their lowest level on 29th March. Since that date Custodies have steadily increased.

